LGYHUB

User Guide Document



July 2020

Department of Veterans Affairs (DVA) Office of Information and Technology (OI&T) Office of Enterprise Development (OED) Austin, Texas 78772

1 Contents

LG	SYHUE	3	
1.	Но	w to R	egister4
	1.1.	Exte	rnal user registration for LGY Hub5
	1.1	1.	Before you Begin – Information You Will Need5
	1.1	2.	Access VA registration
	1.1	3.	User registers for a new account
	1.2	Inte	rnal user registration for LGY Hub34
	1.2	.1	Access VA Registration for Internal users
	1.2	.2	User had a prior account
	1.2	.3	User registers for a new account
2	Но	w to L	og in45
	2.1	Inte	rnal Users
	2.2	Exte	rnal Users
3	Но	w to V	/iew/ Update user profile
	3.1	Viev	v personal information
	3.2	Viev	v/ Update Contact information60
	3.3	Viev	v/ Update User Affiliation for External users64
4	Re	gistere	d User Account
	4.1.	Use	r's account is in Active Status65
	4.2.	Use	r's Account is in Inactive Status65
	4.3.	Use	r is in Terminated Status
	4.4. admii		der/Servicer who has registered as a new user will need to be validated by their company will see the message below66
			der/Servicer who has been terminated by company's L/S Admin has the option to ourself67
	4.6. optio		der/Servicer who has been inactivated by a batch process will get below message with eactivate themselves
	4.7.	Leno 68	der/Servicer who has done self-reactivation must be re-validated by the company's Admin.
5	Но	w to a	ccess LGY applications (Web LGY, SIM etc) in LGY Hub69
th	e LGY	applic	sful login, the system redirects both internal and external users to LGY Hub main page. All cations that you have permissions to access based on your role appear as links in the left enu. Clicking on an application link will open it in a new window

6	Арр	raiser Gear/WorkSpace71
	6.1.	Compacted View71
	6.2.	Full View72
	6.3.	Personal/ Business Profile73
	6.4.	Geographic Areas
	6.5.	Unavailability Dates
	6.6.	Locate Cases
	6.7.	Assignment Summary76
	6.8.	AAPP Questions
	6.9.	1805
	6.10.	Correspondence History
	6.11.	Assignment Details
	6.12.	Notes
7	How	to access WebLGY as an external user
8	How	to access SAR Training links
9	How	to access Credit Standards Course (CSC) link91

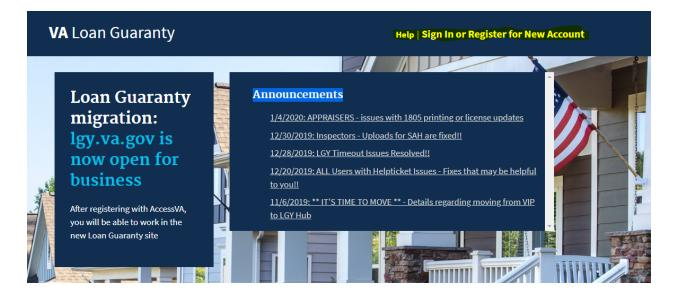
1. How to Register

Welcome, and thank you for using LGY Hub, the new face of VA Loan Guaranty. We hope you find this document helpful and will gladly accept any comments you may have to help us improve our site or this User's Guide. You can always contact us through the application by submitting your comments with a Help Ticket. Be sure to select "Feedback" under the "Issue category" field: <u>https://lgy.va.gov/lgyhub/help/ticket</u>

LGY Hub uses AccessVA as an authentication service. It centralizes, strengthens, and provides greater flexibility to the login process for many VA applications. In other words, once you are signed-in using LGY Hub with AccessVA, you can use any other VA application you are authorized to use.

External users (those without a government-issued PIV card) must use ID.me to create an account that verifies their identity. Internal users do not create an ID.me account; they use their VA issued PIV cards to verify their identity.

All users access LGY by going to https://lgy.va.gov first and selecting the link to 'Sign In or Register for New Account.' Users choose to register a new user account or sign in to LGY Hub if they have an existing LGY Hub account.



The new way to access the VA's Home Loans

As part of the VA's committment to modernize legacy IT systems, the Veterans Information Portal (VIP) application will be replaced by the new face of VA Home Loans at Igy.va.gov. During the transition, users will be able to access home loan functionality through both VIP and Igy.va.gov. <u>Click here to find out more.</u>

1.1. External user registration for LGY Hub

1.1.1. Before you Begin – Information You Will Need

Before starting the registration process, make sure you have all the necessary information to complete the process. You will need to provide the following information:

- Valid e-mail address used as your username by ID.me. Use a personal e-mail address, not a work-related one.
- A strong password (defined by ID.me rules) should be unique and not shared with other applications or users.
- A phone number that is available when you log in. When you log into AccessVA with your username and password, ID.me will send an additional temporary access code that you must provide. Logging in and entering a provided code is known as two-factor authentication. Note: there are alternatives to using a phone (see ID.me site), but this is generally the easiest and most commonly used method.
- Identity verification: ID.me provides several options to confirm your identity, including credit history or a picture of your State or Federal ID.
- Personal information such as date of birth, social security number, and address.

Email caveat: ID.me will ask you to provide an e-mail address during the account creation process. This e-mail address can be different from the e-mail you use within Loan Guaranty for correspondence, etc. We suggest that you use a personal permanent e-mail address rather than a work e-mail address, as the system uses this e-mail address to identify who you are, rather than where you currently work. You want to use an e-mail address you have access to even if you change employment.

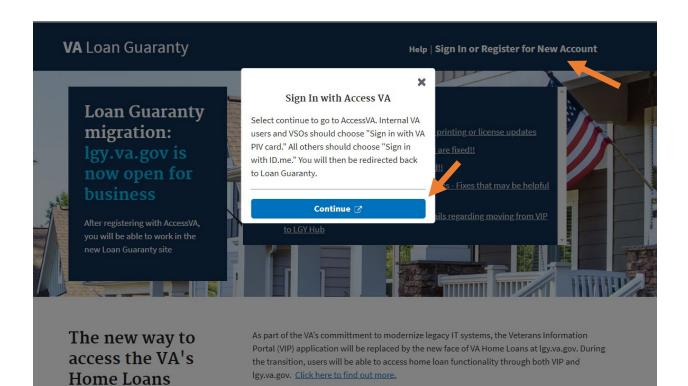
ID.me Support

ID.me is not a VA system; it is a service used by AccessVA to authenticate external users. As a result, this user's guide may not completely describe all the features of ID.me, or have the most recent documentation of their service. For more information about ID.me, we recommend you visit their support page: <u>https://help.id.me/hc/en-us</u>

1.1.2. Access VA registration

All external users need to sign up for an account with ID.me via Access VA. You only need to do it once; after that, use your login credentials – email and password to log in.

- A. Navigate to LGY Hub https://lgy.va.gov/
- B. Click 'Sign In or Register for New Account' in the upper right corner, then Continue. The system will redirect you to AccessVA.



C. AccessVA provides single entry-point access that Veterans, family members, service members, and business partners can use to access many VA websites and online applications. Establish an account, and you don't have to keep track of multiple sets of identification credentials. Click **Sign in with ID.me**

	. Department leterans Affairs			
AccessVA		Securing	your Access to VA	
AccessVA Home About Ac	cessVA Contact Us			
🗟 Loan Guaranty (LGY)	logo			
	Partner to sign into Loan ster for a Sign-In Partner			
	Sign in with		Sign in with	
	VA PIV Card	ID.me	ID.me	
		VA HOME	PRIVACY FOIA	
		U.S. Department of Veterans Affa	irs 810 Vermont Avenue, NW Washington DC 20420	

D. Click Accept

U.S. Dep of Veter	partment ans Affairs	
AccessVA	U.S. Department of Veterans Affairs	
Loan Guaranty (LGY) logo Choose a secure VA Partn Don't have one? Register 1	Secure Login Redirect You are being sent to a secure webpage on the ID.me website to register or log in to your account. After you log in, you will be sent to Loan Guaranty (LGY).	
20	By continuing you agree to the terms of VA System use.	1
	Cancel Accept VA HOME PRIVACY FOIA U.S. Department of Veterans Affairs 810 Vermont Avenue, NW Washington DC 20420	

E. Click **sign up for an account** in the upper right corner.

Secure | https://api.idmelabs.com/en/session/new

	ne + 🧐
ign in	or <u>sign up for an account</u>
nail	
name@example.com	
ssword	
	Sign in
	OR
	011
Facebook	ID Google ID

What is ID.me? | Terms of Service | Privacy Policy

F. Enter your personal email address and a unique password. Check the I accept statement and click Sign Up

Sign Up	or <u>sign into your accoun</u>
Email	
Enter your email	
Password	
Enter your passw	ord
Confirm password	sword
I accept the ID.me	terms of service and privacy policy
I accept the ID.me !	terms of service and privacy policy Sign up

G. You will receive an e-mail from ID.me to authenticate the e-mail address entered. You can select confirm in the e-mail you received OR return to this page and enter the confirmation code from the e-mail, then select continue. You have 15 minutes to confirm your account.

ID .me + 🎯	
CONFIRM YOUR EMAIL ADDRESS	
We sent an email to swatsharus1985@gmail.com. Please check your inbox and find the confirmation email we've sent you.	
This email's subject line will read, "ID.me - Please Confirm Your Email." If you cannot find the email within your Inbox, please check your Spam folder. It can take up to 10 minutes to receive this email.	
\smile	
After your email is confirmed, return to this page to continue.	
Didn't receive the email? Send it again	
Can't click on the button in your email? Enter the 6-digit code from the email below.	
Continue	

H. Select a method for second authentication each time you log on to the system. There are several methods to choose from; however, most users select Text Message or Phone Call, then **Select**

ID .me + 🧐	
SECURE YOUR ACCOUNT	
0 3	
Add an extra layer of security to your account. With two-factor authentication even if someone guesses your password, they won't be able to sign in as you. You only need to set up your device for two-factor authentication once.	
Select an option below to setup two-factor authentication	
Text Message or Phone Call Get a 6-digit code sent to your phone by text message or phone call. Select	
Push Notification Approve sign-ins via Push Notifications sent to the ID.me Authenticator mobile app. Select	
**** Code Generator Application Generate verification codes via code generator apps like ID.me Authenticator to sign in. Select Select	
FIDO U2F Security Key Use a security key, a small device that connects to your computer's USB port.	
Mobile YubiKey Enroll a YubiKey security key for secure	

I. Select one of the two options Text Message or Phone Call, then **Continue**

SECURE YOUR A	CCOUNT
1-2-	3
Receive authentication	n code via phone
Be sure to use a phone num to whenever you pla	-
•	
Choose how you want to	receive the code
<u> </u>	
Text message	Phone call
Text message	BE USED FOR ACCOUNT

J. You will receive a text or phone call with a verification code. Enter six-digit code received and click **Continue**

SECURE	YOUR ACCOUNT
1-	3
Confirm yo	our phone number
	phone for the 6-digit code t o you at number you choose
ter the 6-digit code	
	239739
Didn't receive	e the code? <u>Send it again</u>

K. You will receive an e-mail indicating you have enabled two-factor authentication for your account. Select 'Generate Recovery Code.' Click **Continue**. You will want to save this code in a secure location. The recovery code is used if you lose access to the two-factor authentication device you established your account with. Click **I have copied the recovery code**

ID.me + 🧐	
YOUR ACCOUNT IS NOW SECURE Your phone number can now be used for two- factor authentication.	
es	
Visit <u>ID.me My Account</u> to view and manage two- factor authentication settings.	
Recovery code A recovery code can be used in the event you lose access to your two-factor authentication device.	
Generate recovery code	
Continue	
What is ID.me? Terms of Service Privacy Policy	

ID .me + 🞯
SECURE YOUR ACCOUNT
£⊗
Save your recovery code
In case you ever lose your phone or trusted device, you will need a recovery code to access your account.
Please print, write down or <u>download a</u> <u>copy</u> of this code.
IDME-05A1-ITAC-SMHL
I have copied the recovery code
<u>Remind me later</u>
What is ID.me? Terms of Service Privacy Policy

L. You will now be presented with several options to verify your identity. Select on eo fthe verification methods. Click **Start Now**

	ID.me + 🧭
	VERIFY YOUR IDENTITY
identity	e are several options for you to verify your y and this process only takes a few minutes. 'Il only need to verify your identity once.
your	need your permission to use details from credit profile and other public sources to your identity. Don't worry, this won't affect your credit score.
	Choose a verification method
<u>_</u>	Answer questions about your credit history Tell us your name, address, phone number, birth date, and social security number so we can confirm your identity.
	Start now
ØI	Upload photos of your license or state ID Upload photos of your driver's license or state ID, and enter your social security number. Then we'll confirm your identity with public records.
<u>8</u> =	Upload photos of your driver's license or state ID, and enter your social security number. Then we'll confirm your identity
	Upload photos of your driver's license or state ID, and enter your social security number. Then we'll confirm your identity with public records.
	Upload photos of your driver's license or state ID, and enter your social security number. Then we'll confirm your identity with public records. Start now Upload a photo of your passport Upload a photo of your passport and enter your social security number. Then we'll
	Upload photos of your driver's license or state ID, and enter your social security number. Then we'll confirm your identity with public records. Start now Upload a photo of your passport Upload a photo of your passport and enter your social security number. Then we'll confirm your identity with public records.

M. Enter personal information and Continue

	VERIFY YOUR IDENTITY
0	2 3 4 5
Enter	your personal information
What's this?	×
First Name*	
Enter First	t Name
Middle Name	
Enter Mid	dle Name Option
Last Name*	
Enter Last	Name
Suffix	Date of birth*
- ~	MM/DD/YYYY
Social Security	Number*
#######	##
Why do you	need my SSN?
Gender	
Male	
Female	

N. Enter your address and Continue

VERIFY YO	UR IDENTITY
1 2	3 4 5
Enter your most re	ecent home addre
Address Line 1*	
Enter Street Address	No P.O.
Address Line 2	NO P.U.1
Enter Street Address	Apartment Unit, S
City*	
Enter City	
State*	Zip Code*
Select State 🛛 👻	Enter Zip Code

O. Choose the option that applies to you and **Continue**

VERIFY YOU	R IDENTITY
1 2 3	4-5
Enter your ph	one number
We'll verify your identity by number your enter matcl credit profile, or we'll che	hes the number in your
Select the phone	type you have
lf you have a smart phor	
we'll text you a link you ca a smart phone,	n open. If you don't have
we'll text you a link you ca	n open. If you don't have
we'll text you a link you ca	n open. If you don't have we'll call you.
we'll text you a link you ca a smart phone,	n open. If you don't have we'll call you.

P. Verify your information, then **Continue**

Image: Continue Image: Continu	VERIFY YOUR IDENTITY
We will securely use the following information to verify your identity against trusted sources. What does this mean? Personal information EXT First Name Middle Name Last Name Gender Date of birth Home address City Street Zip Code Phone number Mobile Phone The information type provided is correct, and al accept to use of piral creating Aged to ato ato verify maged. What is The Federal Fair Credit Reporting Act	1 2 3 6
verify your identify against trusted sources. What does this mean? Personal information First Name Middle Name Last Name Gender Date of birth Home address EDT Steet City Steet Zip Code Phone number Mobile Phone In be information The information What is The Federal Fair Credit Reporting Act?	Confirm your information
Personal information EDT First Name Middle Name Last Name Gender Date of birth Comparison Home address EDT Street City State Zip Code Phone number EDT Mobile Phone EDT The information I/va provided is correct, and I accept is identity. What is The Federal Fair Credit Reporting Act data to verify my	
First Name Middle Name Last Name Gender Date of birth Home address EDT Street City State Zip Code Phone number EDT Mobile Phone The information I've provided is correct, and I accept he use of Fair Credit Reporting Act data to verify my identity. What is The Federal Fair Credit Reporting Act?	What does this mean? $\hfill \lor$
Middle Name Last Name Gender Date of birth Home address EDT Street City City State Zip Code EDT Mobile Phone EDT Mobile Phone EDT What is The Federal Fair Credit Reporting Act? V	Personal information EDIT
Last Name Gender Date of birth Home address EDT Street City State Zip Code Phone number EDT Mobile Phone EDT Mobile Phone	First Name
Gender Date of birth Home address CDT Street City State Zip Code Phone number CDT Moblie Phone The Information I/va provided is correct, and I accept is use of Fair Credit Reporting Act?	Middle Name
Date of birth Home address EDT Street City City State Zip Code Code Phone number EDT Mobile Phone EDT Mobile Phone Code The information I/va provided is correct, and I accept identity. Vintentity	Last Name
Home address EDT Street City State Zip Code Zhone number EDT Mobile Phone EDT Mobile Phone EDT The information I/ve provided is correct, and I accept identity. Identity.	Gender
Street City State Zip Code Chone Mobile Phone EDIT Mobile Phone Interview of Fair Credit Reporting Act data to verify my identity. What is The Federal Fair Credit Reporting Act?	Date of birth
City State Zip Code Dhone EDI Mobile Phone Dhoile Phone Dhoile Phone Dhe information I've provided is correct, and I accept the use of <u>Fair Credit Reporting Act</u> data to verify my identity. What is The Federal Fair Credit Reporting Act?	Home address EDIT
State Zip Code EDT Doble Phone number Mobile Phone Discrete And Lacept the use of Fair Credit Reporting Act data to verify my identity. What is The Federal Fair Credit Reporting Act?	Street
Zip Code Phone number EDT Mobile Phone The information I've provided is correct, and I accept the use of <u>Fair Credit Reporting Act</u> data to verify my identity. What is The Federal Fair Credit Reporting Act?	City
Phone number EDT Mobile Phone The information I've provided is correct, and I accept the use of Fair Credit Reporting Act data to verify my identity. What is The Federal Fair Credit Reporting Act?	State
Mobile Phone The information I've provided is correct, and I accept the use of Fair Credit Reporting Act data to verify my identity. What is The Federal Fair Credit Reporting Act?	Zip Code
The information I've provided is correct, and I accept to use of Fair Credit Reporting Act data to verify my identity. What is The Federal Fair Credit Reporting Act?	Phone number EDIT
the use of Fair Credit Reporting Act data to verify my identity. What is The Federal Fair Credit Reporting Act?	Mobile Phone
	the use of Fair Credit Reporting Act data to verify my
Back Continue	What is The Federal Fair Credit Reporting Act? $\qquad \qquad \lor$
Back Continue	
	Back Continue
See our Privacy Policy for how we treat your data.	See our Privacy. Policy for how we treat your data.

Q. This example shows the screens if you chose "Answer questions about your credit history." You answer the questions and **Continue**

opened a mortgage loan in or around Noveml 2011. Please select the lender to whom you cu make your mortgage payments. If you do not mortgage, select "None of the above". Rock Financial Corp First Nationwide Mtg Inland Mortgage Household Bank None of the above	edit V e per urrently
profile and financial activity. What does this mean? According to your credit profile, you may have opened a mortgage loan in or around Novemi 2011. Please select the lender to whom you c make your mortgage payments. If you do not mortgage, select "None of the above". Rock Financial Corp First Nationwide Mtg Household Bank None of the above According to your credit profile, you may have opened a Bank of America credit cardit APlease the year in which your account was opened. 2009 2011 2013	e per irrently
According to your credit profile, you may have opened a mortgage loan in or around Novemi 2011. Please select the lender to whom you cu make your mortgage payments. If you do not mortgage, select "None of the above". Rock Financial Corp First Nationwide Mtg Inland Mortgage Household Bank None of the above According to your credit profile, you may have opened a Bank of America credit card. Please the year in which your account was opened. 2009 2011 2013	oer irrently
2011. Please select the lender to whom you ct make your mortgage payments. If you do not mortgage, select "None of the above". Rock Financial Corp First Nationwide Mtg Inland Mortgage Household Bank None of the above According to your credit profile, you may have opened a Bank of America credit card. Please the year in which your account was opened. 2009 2011 2013	oer irrently
 First Nationwide Mtg Inland Mortgage Household Bank None of the above According to your credit profile, you may have opened a Bank of America credit card. Please the year in which your account was opened. 2009 2011 2013 	
Inland Mortgage Household Bank None of the above According to your credit profile, you may have opened a Bank of America credit card. Please the year in which your account was opened. 2009 2011 2013	
 Household Bank None of the above According to your credit profile, you may have opened a Bank of America credit card. Please the year in which your account was opened. 2009 2011 2013 	
None of the above According to your credit profile, you may have opened a Bank of America credit card. Please the year in which your account was opened. 2009 2011 2013	
According to your credit profile, you may have opened a Bank of America credit card. Please the year in which your account was opened. 2009 2011 2013	
opened a Bank of America credit card. Please the year in which your account was opened. 2009 2011 2013	
2011 2013	
2013	
0	
0	
None of the above	
8. Which of the following is a current or previous employer? If there is not a matched employer select "None of the above.	
Saunders Manufacturing Co.	
Landmark Services	
Cintas Corp	
O Northrop Grumann	
None of the above	
Continue	

R. Phone confirmation process

ID .me + 🞯
CONFIRMING YOUR PHONE
Please click the link sent to () to confirm your mobile phone number.
This screen will automatically refresh once your phone number has been confirmed.
C
Didn't receive the text message? Send link again
ID .me + 🞯
\bigotimes
Your phone was confirmed
Your mobile phone was successfully confirmed. Please go back to the browser on your computer to continue.

S. Permit AccessVA/LGY Hub to use your information by selecting **Allow**. This returns you to LGY Hub site. If you are not routed back to LGY Hub, open a new browser window and enter the LGY Hub web page address <u>https://lgy.va.gov/</u>

AUTHORIZE	YOUR VA APPLICATION		
	\bigotimes		
We've ve	rified your identity!		
we need your pe	ou back to your VA application rmission to share your verified ntity information.		
	only information obtained from on process will be shared.		
your VA	application will receive:		
🧭 Birth Date	🧭 Middle Name		
🕑 City	Phone		
📀 Email	Postal Code		
First Name	State		
Full SSN	Street		
🥑 Last Name			
	Allow		
	Deny		
You can remove this a ID.m	access at any time by changing y e account settings.	our	
You can remove this ID.m	e account settings.	me + 🧕	3
You can remove this . ID.m	e account settings.		

You will see the screen below to register for a new account.

Go to next section User registers for a new account to view steps to register for a new account

Welcome, JUSTICE Help sign Out Welcome to LGY Hub! To complete your registration, you will need to click on the Complete Registration button below and enter both your contact and affiliate information. In the future, to update that information, please click on your name in the upper right of this page, and it will take you to your user profile where those pages are. If you select the Help link, it will take you to frequently asked questions (FAQ) as well as give you the ability to enter a help ticket for access issues or other problems with your account. Please discuss all business-related, loan, or funding fee matters with your VA RLC (Regional Loan Center). Notes: If you are a lender or servicer role/affiliate, your employer company admin must activate your account to give you access to LGY applications. All affiliates other than lenders and servicers must complete a form and provide it to your regional loan center (RLC) before registration. If you have already completed that form and obtained your ID with the VA, you will be active once you complete your registration. Please see this link for a list of RLC's to find the one for your state: https://www.benefils.va.gov/HOMELOANS/contact_dc_info.asp.com . Always log on to LGY Hub/ID.me starting at https://www.benefils.va.gov/HOMELOANS/contact_dc_info.asp.com . Guaranty Claulator Lenders Handbook AXWays log on to LGY Hub/ID.me starting at https://gov.agov. AccessVA Home AccessVA FAQ Outclitons Contact us Prequently Asked Questions Contact us Privacy <th>ficial website of the United States</th> <th>0.</th> <th>NS/contact_rlc_info.asp ou know ∽</th> <th></th> <th></th> <th></th> <th></th>	ficial website of the United States	0.	NS/contact_rlc_info.asp ou know ∽				
To complete your registration, you will need to click on the Complete Registration button below and enter both your contact and affiliate information. In the future, to update that information, please click on your name in the upper right of this page, and it will take you to your user profile where those pages are. If you select the Help link, it will take you to frequently asked questions (FAQ) as well as give you the ability to enter a help ticket for access issues or other problems with your account. Please discuss all business-related, loan, or funding fee matters with your VA RLC (Regional Loan Center). Notes: If you are a lender or servicer role/affiliate, your employer company admin must activate your account to give you access to LGY applications. All affiliates other than lenders and servicers must complete a form and provide it to your regional loan center (RLC) before registration. If you have already completed that form and obtained your ID with the VA, you will be active once you complete your registration. Please see this link for a list of RLC's to find the one for your state: https://www.benefits.va.gov/HOMELOANS/contact_rlc_info.asp. Always log-on to LGY Hub/ID.me starting at https://lgy.va.gov. Complete Registration Must registration Builder Search ColVRS AccessVA AccessVA Mome AccessVA AccessVA AccessVA AccessVA Builder Search Condo Report Military Pay and Housing Contact AccessVA Contact us Privacy							
click on your name in the upper right of this page, and it will take you to your user profile where those pages are. If you select the Help link, it will take you to frequently asked questions (FAQ) as well as give you the ability to enter a help ticket for access issues or other problems with your account. Please discuss all business-related, loan, or funding fee matters with your VA RLC (Regional Loan Center). Notes: If you are a lender or servicer role/affiliate, your employer company admin must activate your account to give you access to LGY applications. All affiliates other than lenders and servicers must complete a form and provide it to your regional loan center (RLC) before registration. If you have already completed that form and obtained your ID with the VA, you will be active once you complete your registration. Please see this link for a list of RLC's to find the one for your state: https://www.benefits.va.gov/HOMELOANS/contact_rlc_info.asp. Always log: on to LGY Hub/ID.me starting at https://lgy.va.gov. Complete Registration Guaranty Calculator Builder Search Condo Report Military Pay and Housing Contact AccessVA FAQ Contact AccessVA FAQ Contact us Privacy	Welcome to LO	FY Hub!					
Please discuss all business-related, loan, or funding fee matters with your VA RLC (Regional Loan Center). Notes: If you are a lender or servicer role/affiliate, your employer company admin must activate your account to give you access to LGY applications. All affiliates other than lenders and servicers must complete a form and provide it to your regional loan center (RLC) before registration. If you have already completed that form and obtained your ID with the VA, you will be active once you complete your registration. Please see this link for a list of RLC's to find the one for your state: https://www.benefits.va.gov/HOMELOANS/contact_rlc_info.asp. Always log-on to LGY Hub/ID.me starting at https://lgy.va.gov . Complete Registration Public Tools Helpful Links AccessVA Get Help Frequently Asked VM Of Veteranas Affairs Guaranty Lenders Handbook AccessVA FAQ Questions Contact AccessVA FAQ Use Sins Builder Search VA Funding Fee Payment System Contact AccessVA Contact us Privacy						affiliate information. In the future, to update the	at information, please
Notes: If you are a lender or servicer role/affiliate, your employer company admin must activate your account to give you access to LGY applications. All affiliates other than lenders and servicers must complete a form and provide it to your regional loan center (RLC) before registration. If you have already completed that form and obtained your ID with the VA, you will be active once you complete your registration. Please see this link for a list of RLC's to find the one for your state: https://www.benefits.va.gov/HOMELOANS/contact_rlc_info.asp. Always log-on to LGY Hub/ID.me starting at https://gy.va.gov . Complete Registration Public Tools Helpful Links AccessVA Get Help Frequently Asked Guaranty Lenders Handbook AccessVA Home Frequently Asked Usetions Builder Search VA Funding Fee Payment System Contact AccessVA Contact us Privacy	If you select the Help	link, it will take you	ı to frequently asked questions (FAQ)	as well as give you the a	ability to enter a help ticket f	or access issues or other problems with your acc	count.
If you are a lender or servicer role/affiliate, your employer company admin must activate your account to give you access to LGY applications. All affiliates other than lenders and servicers must complete a form and provide it to your regional loan center (RLC) before registration. If you have already completed that form and obtained your D with the VA, you will be active once you complete your registration. Please see this link for a list of RLC's to find the one for your state: https://www.benefits.vaa.gov/HOMELOANS/contact_rlc_info.asp. Always log-on to LGY Hub/ID.me starting at https://lgy.vaa.gov. Complete Registration Public Tools Helpful Links AccessVA Guaranty Calculator CAIVRS AccessVA FAQ Wustions Contact AccessVA Military Pay and Housing Contact AccessVA Military Pay and Housing Contact AccessVA Military Pay and Housing Contact AccessVA Contact us Privacy	Please discuss all bus	iness-related, loan,	, or funding fee matters with your VA	RLC (Regional Loan Cen	ter).		
All affiliates other than lenders and servicers must complete a form and provide it to your regional loan center (RLC) before registration. If you have already completed that form and obtained your ID with the VA, you will be active once you complete your registration. Please see this link for a list of RLC's to find the one for your state: https://www.benefits.va.gov/HOMELOANS/contact_rlc_info.asp. Always log-on to LGY Hub/ID.me starting at https://igy.va.gov. Complete Registration Public Tools Helpful Links AccessVA Get Help Guaranty Calculator Builder Search AccessVA FAQ Builder Search VA Funding Fee Payment System Contact AccessVA Home Hiltary Pay and Housing	Notes:						
with the VA, you will be active once you complete your registration. Please see this link for a list of RLC's to find the one for your state: https://www.benefits.va.gov/HOMELOANS/contact_rlc_info.aspr Always log-on to LGY Hub/ID.me starting at https://gy.va.gov. Complete Registration Public Tools Helpful Links AccessVA Get Help Guaranty Calculator Builder Search Condo Report Military Pay and Housing Contact AccessVA	If you are a lender or	servicer role/affiliat	e, your employer company admin m	ust activate your accour	nt to give you access to LGY a	pplications.	
Complete Registration Public Tools Helpful Links AccessVA Get Help VA Supportingent of Valerana Affairs Guaranty Calculator Lenders Handbook AccessVA Home Frequently Asked Questions VA				, ,			,
Public Tools Helpful Links AccessVA Get Help VA Supportment Guaranty Lenders Handbook AccessVA Home Frequently Asked Calculator CAIVRS AccessVA FAQ Questions Builder Search VA Funding Fee Payment System Contact AccessVA Condo Report Military Pay and Housing Privacy	Always log-on to LGY	Hub/ID.me starting	at <u>https://lgy.va.gov</u> .				
Public Tools Helpful Links AccessVA Get Help VA Supportment Guaranty Lenders Handbook AccessVA Home Frequently Asked Calculator CAIVRS AccessVA FAQ Questions Builder Search VA Funding Fee Payment System Contact AccessVA Condo Report Military Pay and Housing Privacy	Complete Degistr	ation					
Guaranty Lenders Handbook AccessVA Home Frequently Asked Calculator CAIVRS AccessVA FAQ Questions Builder Search VA Funding Fee Payment System Contact AccessVA Condo Report Military Pay and Housing Privacy	Complete Registr	ation					
Guaranty Lenders Handbook AccessVA Home Frequently Asked Calculator CAIVRS AccessVA FAQ Questions Builder Search VA Funding Fee Payment System Contact AccessVA Condo Report Military Pay and Housing Privacy						• •• 🔿 van	
Calculator CAIVRS AccessVA FAQ Questions Builder Search VA Funding Fee Payment System Contact AccessVA Contact us Condo Report Military Pay and Housing Privacy						VA Of Veterans Affairs	
Builder Search VA Funding Fee Payment System Contact AccessVA Contact us Condo Report Military Pay and Housing Privacy							
Condo Report Privacy Military Pay and Housing		Builder Search			Contact us		
					Privacy		
		Condo Report	Military Pay and Housing				

1.1.3. User registers for a new account

- A. Click on '**Complete Registration**' to register for a new account.
- B. You will be redirected to Contact information page under user profile to complete your contact information. Enter all your information and click the Submit link. Email address, primary phone number and primary phone number type are required fields, and all other fields are optional. You will see the profile updated success message once you enter all the required fields and submit.

	VA Loan Guaranty	Wet H
<u>ub</u> > <u>My Profile</u> > Contac My Profile	Contact Information	
Contact Information Affiliate Information	Profile Updated Your profile information was updated successfully.	
	Job Title (optional) APPRAISER	
	Email Address	

C. You will be redirected to affiliation page under user profile to complete affiliation information

	formation	
My Profile		
Contact Information	Affiliate Information Required Please fill out your affiliation information to complete account setup.	
Affiliate Information	Affiliate Information	
	You may add or remove affiliations by selecting the checkbox next to the affiliate type. If you wish to change your employer enter your new affiliate ID and/or PIN where indicated.	
	Appraiser (optional)	
	Inspector (optional)	
	Lender (optional)	
	Servicer (optional)	
	LAPP/SAPP SAR (optional)	
	Other Requester (optional)	
	Submit Reset Form	

D. Enter your valid affiliate ID and /or PIN information on the affiliation page

User is an Appraiser

1. Enter your Appraiser ID and click the Submit link. You will see the screen below

	VA Loan Guaranty		
<u>'Hub</u> > <u>MyProfile</u> > Affiliate			
Contact Information	Affiliate Information		
Affiliate Information	Update Success Successfully updated affiliations.		
	Appraiser (optional)		
	Appraiser ID 111111		
	Inspector (optional)		
	Lender (optional)		
	Servicer (optional)		
	LAPP/SAPP SAR (optional)		
	Other Requester (optional)		
	Submit Reset Form		

2. Click on LGY Hub in the breadcrumbs and you will be redirected to LGY Hub main page where you can access the appraiser workspace

VA Loan Gi			Welcome, <u>Woodrow</u> Help Sign Out		
SAR LSAM Trainin SAR TPSS Trainin	g Pending & Susp LIN Da	ID: Status: A/Y ended Assignment signment Upload Indicator //26/2018 Available	_	illder Report	tage Calculator for a full calculation State County S484,350.00
Public Tools Guaranty Calculator Builder Search	Helpful Links Lenders Handbook CAIVRS VA Funding Fee Payment System Military Pay and Housing Allowance Charts Fee appraiser updates	AccessVA AccessVA Home Register an Account AccessVA FAQ Contact AccessVA	Questic Contact Privacy	- ntly Asked nns t us	US Department eVolenna Alfano

User is an Appraiser and Inspector

1. Enter your Appraiser ID and Inspector ID and click the submit link

LGY Hub > My Profile > Affiliate I	VA Loan Guaranty	Welcome, <u>Chester</u> Help Sign Out
My Profile Contact Information	Affiliate Information	
Affiliate Information	Update Success Successfully updated affiliations. Appraiser (optional)	
	Appraiser ID 1111111	
	Inspector (optional) Inspector ID 2222222	
	Lender (optional)	
	LAPP/SAPP SAR (optional) Other Requester (optional)	
	Submit Reset Form	

2. Click LGY Hub in the breadcrumbs and you will be redirected to LGY hub main page where you will have access to appraiser gear and Special Adapted Housing (SAH) application

VA Loa		Welcome, <u>Chester</u> Help Sign Out		
SAH SAR LSAM SAR TPSS	Pending & Su	ID: JStatus: A/Y Ispended Assignments Assignment Upload Indicator 11/06/2018 Required	Q Search Guaranty Percenta Maximize the calculator fo State County	
Public Guaranty Calculate		AccessVA Home F	Get Help VA	U.S. Department of Veterans Affairs

User is Lender or Servicer

Registering Lender/Servicer user must enter the Lender/Servicer ID and the company's PIN. The company ID and PIN can be obtained from active Admins and main point of contact at your organization.

1. Enter your Lender or Servicer ID and PIN and click the submit link

n official website of the United States government $ \underline{\rm Here's how you know} \checkmark$	
VA Loan Guaranty	V Welcome, A Help Sign Out
<u>LGY Hub</u> > <u>My Profile</u> > Affiliate	e Information
My Profile	_ Affiliate Information Required
Contact Information	Please fill out your affiliation information to complete account setup.
Affiliate Information A (Missing affiliations)	Affiliate Information
	You may add or remove affiliations by selecting the checkbox next to the affiliate type. If you wish to change your employer enter your new affiliate ID and/or PIN where indicated.
	Appraiser 0
	Inspector 1
	Lender •
	Lender ID 🚯
	Lender ID
	PIN
	PIN
	Servicer 0
	LAPP/SAPP SAR/Underwriter 0
	Other Requester 0
	Submit Reset

2. Lender/Servicer who has registered as a new user will need to be validated by their company admin and will see the message below. You company Admin will be notified that your account needs to be activated.

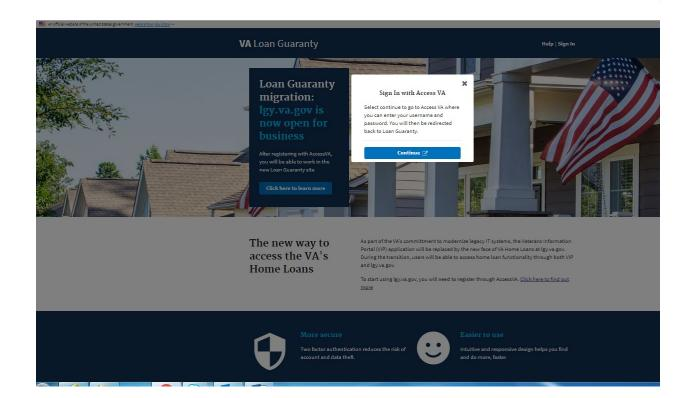
	An official website of the United States government <u>Here's how you know</u>			Welcome Help Sign Out		
ð				o accessing the full site. Your registration or reactivation was successful and is pending approval from your company's ivated. Please contact your company admin for more information.		
	Name	Email	Phone			
	101003-00100-0	mortgage.com	-			

1.2 Internal user registration for LGY Hub

1.2.1 Access VA Registration for Internal users

Previous Internal users and users registering for a new account will need to register with Access VA prior to accessing LGY Hub using their VA PIV card. You will need to go through the registration process only once.

- 1. Navigate to LGY Hub
 - a. https://lgy.va.gov/
- 2. Click Sign In in the upper right corner



3. Click Continue. You will be redirected to AccessVA

AccessVA provides a single entry-point access that Veterans, family members, service members, and business partners can use to access many VA websites and online applications. Once an account is established, the Veteran will be spared the burden of having to keep track of multiple sets of identification credentials.

AccessVA		Securing	your Access to VA	
ccessVA Home About Acco	essVA Contact Us			WERTHY & RALESS MINUNGWERT
尾Loan Guaranty (LGY) lo	go			
	rtner to sign into Loan G er for a Sign-In Partner o			
20	Sign in with VA PIV Card	ID.me	Sign in with ID.me	

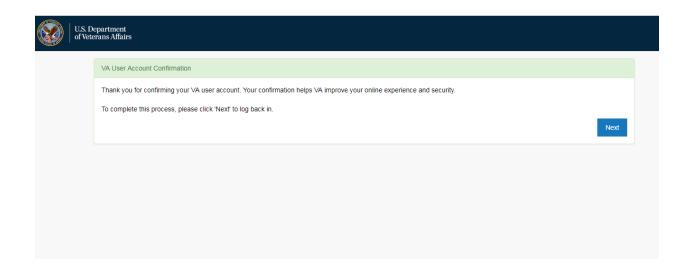
- 4. Click **Sign in with VA PIV Card**. You will be redirected to the Third-Party Onboarding (3POB) page to enter your user account information.
 - a. You will need to enter your real information including SSN

U.S. Department of Veterans Affairs	
VA User Account Confirmation We need help with confirming your VA PIV Card Information with our records • The information below is what is provided by VA PIV Card log in. • To complete the process we need you to provide the additional required information • This process will improve your VA user experience and security while accessing information Confirming your account is only required once for each different credential you use.	
Name	Person
First Name*	Gender
Middle Name	The test of te
Last Name*	Email"
	Date of Birth (mm/dd/yyyy)*
	mm/dd/yyyy

5. Click **Submit**. You will see the below screen that your user account information is being processed.

	········	
Address 2	Your VA User Account Confirmation is being processed and may take up to 30 seconds to complete.	
Address 3		
City*		
State*		
l		
Zip Code*		
Country*		
United States		

6. You will receive an Account Confirmation message



7. Click **Next**. You will be redirected to login again.

1.2.2 User had a prior account

After successful login via Access VA using your VA PIV card you will either be redirected to user profile (if your primary phone number is missing from contact information) or you will be redirected to LGY Hub main page.

a. User's primary phone number information is missing

After successful login, you will be redirected to Contact Information page under user profile to complete the missing information. After updating the contact information, you will see a profile update success message. When you click on LGY Hub in the breadcrumbs, you will be redirected to LGY Hub main page

b. User's primary phone number information isn't missing

After successful login, if your contact information doesn't need to be updated, you will be redirected to LGY Hub main page. You will see all main LGY application links on the left side (ones you have access to). Clicking on the application link will redirect you to the application

Contact Information page under user profile

		VA Loan Guaranty		Welcome, Help Sign Out
LGY Hub > My Profile > Contact In My Profile Contact Information	Contact Information			
	Job Title (optional) BA]		
	User Station]		
	Email Address test@test.com]		
	Primary Phone Number Required Frimary Phone Number	Extension (optional)]	
	Primary Phone Type]		
	Secondary Phone Number (optional) Secondary Phone Number	Extension (optional) Extension]	
	Secondary Phone Type (optional) - Select -		-	
	Submit Reset Form			

Profile Update success message on contact information page under user profile

		VA Loan Guaranty
LGY Hub > My Profile > Contact My Profile Contact Information	nformation _ Contact Information	n
Contact mormation	Profile Updated Your profile information was up	dated successfully.
	Job Title (optional) BA	
	User Station ANCHORAGE	\$
	Email Address test@test.com	
	Primary Phone Number (555) 555 - 5555	Extension (optional)
	Primary Phone Type	
	Cell Secondary Phone Number (optional)	Extension (optional)
	Secondary Phone Number Secondary Phone Type (optional)	Extension
	- Select -	\$
	Submit Reset Form	

LGY Hub main page. You will see all main LGY application links on the left side (ones you have access to). Clicking on the application link will redirect you to the application

VA Loan Gua	aranty				Welcome, Help Sign Out
Access Manager	Builder Report	Guaranty Percen	0	3	
LGY Admin	Q <u>Search</u>	Maximize the calculator		-	
SIM		State	State		
SAH	_	County	County 4	;	
WebLGY		County Loan Limit	\$484,350.00		
SAR LSAM Training	Veterans Informat	ion Solution 🛛 🖉			
SAR TPSS Training	Search by SSN or file numb	er:			
Credit Standards Course		Q			
Loan Guaranty Repo	rts				
Public Tools H	Helpful Links A	accessVA G	et Help	VA	U.S. Department of Veterans Affairs
Guaranty L	enders Handbook A	ccessVA Home Fre	equently Asked		

1.2.3 User registers for a new account

After successful login via Access VA using your VA PIV card you will be redirected to Contact Information page under user profile to complete your contact information

			VA Loan Guaranty	Welcome, Help S
LGY Hub > My Profile > Contect Inf	ormation			
My Profile Contact Information	Contact Information Requires Fill out your contact information	ired n to complete account setup.		
	Contact Information			
	User Station Required Please fill out all of the required fields	to complete account setup.		
	Job Title (optional) Job Title			
	User Station			
	Emeil Address Emeil Address			
	Primary Phone Number Primary Phone Number	Extension (optional) Extension		
	Primary Phone Type - Select -			
	Secondary Phone Number (optional) Secondary Phone Number	Extension (optional) Extension		
	Secondary Phone Type (optional) - Select -			
	Submit Reset Form			

After entering all the required fields – User station, email address, primary phone number and primary phone number type, you will see profile updated success message in green.

	VA Loan Guaranty	Welcome, Help S
LGY Hub > My Profile > Contact		
My Profile Contact Information	_ Contact Information	
Contact mornation	Profile Updated Your profile information was updated successfully.	
	Job Title (optional) Job Title	
	User Station	
	Email Address fake@fake.com	
	Primary Phone Number Extension (optional) (555) 555 - 5555 Extension	
	Primary Phone Type Home	
	Secondary Phone Number (optional) Extension (optional)	
	Secondary Phone Type (optional)	
	- Select - 🔶	

Click on LGY Hub in the breadcrumbs and you will be redirected to LGY Hub main page. You will see SAR training links and Loan Guaranty Reports link in the left navigation if you haven't been granted access to any other applications.

VA Loan Gu	aranty					Welcome, <u>Sv</u> Help Sign (
SAR LSAM Training SAR TPSS Training Loan Guaranty Rep	Q Search	α 8 	Guaranty Percer Maximize the calculato State County County Loan Limit	ntage Calculator of or a full calculation state to a full calculation state to a full calculation state to a full calculation state		
Calculator	Helpful Links Lenders Handbook CAIVRS	Ac	ccessVA Home F	Get Help	A 🞯	U.S. Departmen of Veterans Affa

2 How to Log in

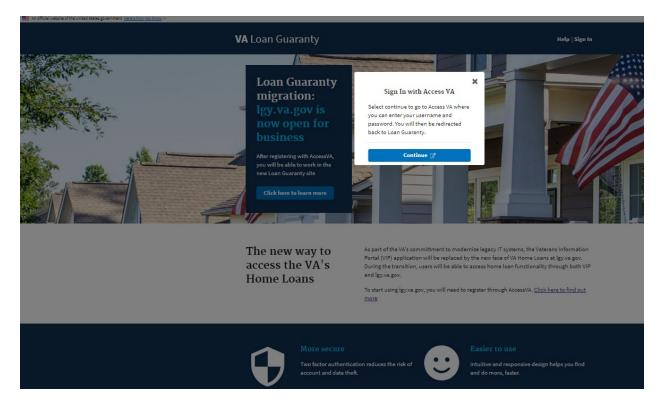
2.1 Internal Users

Once you have registered for an Access VA account, follow the steps below to login to LGY Hub. You only need to register once with Access Va.

1. Navigate to LGY Hub

a. Prod <u>https://lgy.va.gov/</u>

2. Click Sign In in the upper right corner



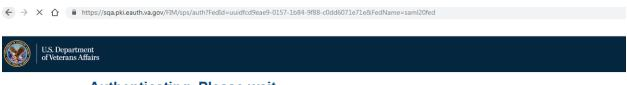
3. Click Continue. You will be redirected to AccessVA

	partment ans Affairs			
AccessVA	Securi	ng your Access to VA		<u>IAM</u>
AccessVA Home About AccessVA	Contact Us			IDENTITY & ACCESS MANAGEMENT
尾Loan Guaranty (LGY) logo				
	r to sign into Loan Guaranty (LGY): r a Sign-In Partner or Learn More			
Si	Sign in with ID.me	Sign in with ID.me	8	Sign in with VA Logon
e Vi	A PIV Card	ID.me		VA Logon
	VA HOME	PRIVACY FOIA		
	U.S. Department of Veterar	s Affairs 810 Vermont Avenue, NW Washingtor	DC 20420	

4. Click Sign in with VA PIV Card

	U. of	S. Departm 'Veterans A		.S. Department f Veterans Affairs		Q	0
A	ccessV	A		sent to a secure webpage or		e to register or log in to your	
		out AccessVA	account. Alter	you log in, you will be sent to	Loan Guaranty (LGT).		
	e a secure V/	anty A Partner to sig egister for a Sig	By continuing y	you agree to the terms of VA	System use.	Accept	
Pa 0	CAC	Sign in DoD CAC					Sign in with Norton by Symantec
	D.me	Sign in v ID.me					
	ect another A website						
				VA HOME	PRIVACY FOL	A	

5. Click Accept. You will see the below screen while Access VA authenticates your account



Authenticating. Please wait...

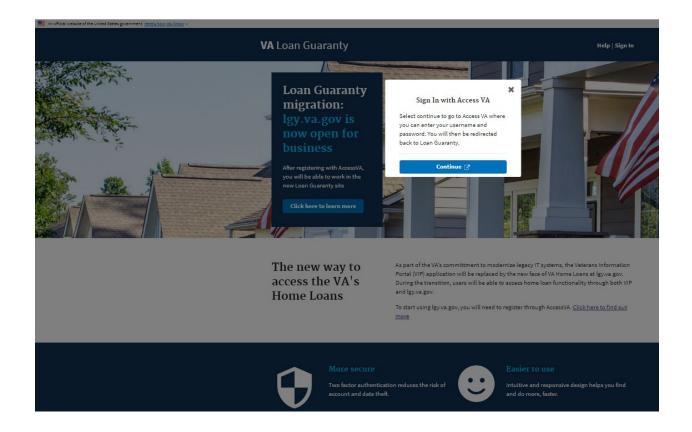
6. You will be redirected to LGYHUB after successful authentication. You will see all main LGY application links on the left side (for which you have access). Clicking on the application link will redirect you to the application

An official website of the United States government <u>Here's how you know</u> VA Loan Guara				Welco Help	me, <u>Sv</u> Sign
Access Manager LGY Admin SIM SAH WebLGY SAR LSAM Training SAR TPSS Training Credit Standards Course Loan Guaranty Reports	Builder Report Image: Constraint of the second	 r for a full calculation	 		
Public Tools Help Guaranty Lende		et Help equently Asked	VA	U.S. De of Veter	partmen rans Affa

2.2 External Users

User who have registered an ID.me account with Access VA and have successfully registered with LGY Hub (either by linking to their VIP account (prior to 7/12/2020) or by registering a new account), can login via Access VA ID.me and access LGY Hub

- 1. Navigate to LGY Hub
 - a. Prod <u>https://lgy.va.gov/</u>
- 2. Click Sign In in the upper right corner



3. Click Continue. You will be redirected to AccessVA

U.S. Depa of Veterar	rtment 1s Affairs			
AccessVA	Se	curing your Access to VA		IAM
AccessVA Home About AccessVA (Contact Us			IDENTITY & ACCESS MANAGEMENT
尾Loan Guaranty (LGY) logo				
Choose a secure VA Partner to Don't have one? Register for a				
Sig	n in with PIV Card	Sign in with	8	Sign in with VA Logon
	VA	IOME I PRIVACY I FOIA		

4. Click Sign in with ID.me

C 🖒 🔒 s	Secure https://preprod.access	.va.gov/accessva/?app	ld=lgyhub	☆ ⊕ ⊘ ∎
	of	S. Departmen Veterans Affa	it irs U.S. Department of Veterans Affairs	
	AccessVA Home Abo	You	cure Login Redirect u are being sent to a secure webpage on the ID.me website to register or log in to your count. After you log in, you will be sent to Loan Guaranty (LGY).	
	Loan Guar		continuing you agree to the terms of VA System use.	
	Choose a secure VA Don't have one? Reg		Cancel	
	[®] CAC	Sign in DoD CA(Sign in w Norton by Sy	
	ID.me	Sign in with ID.me		
		Attention: As of July	31, 2018 Norton by Symantec will no longer be available. Please select or register for another Sign-In Partner.	
	Select another VA website			
			VA HOME PRIVACY FOIA U.S. Department of Velecans Affairs 810 Vermont Avenue, NW Washington DC 20420	

5. Click Accept. You will be redirected to ID.me Sign In page

Secure | https://api.idmelabs.com/en/session/new

	D .me + 🧐
Sign in	or <u>sign up for an account</u>
Email	
name@examp	le.com
Password	
	<i></i>
	Sign in
	Sign in OR
Facebook	OR
Facebook	OR

What is ID.me? | Terms of Service | Privacy Policy

6. Enter your ID.me login credentials – email and password for the account you created when you registered with ID.me

ID .me + 🞯		
Sign In or sign up for an account		
Email		
test@test.com		
Password		
Sign in		
Or connect with		
f Facebook Google in Linked		
Forgot your password?		

7. Click the Sign In link

https://api.idmelabs.com/en/multifactor/event/phone/new		¢
	ID .me + 🞯	
	COMPLETE YOUR SIGN IN	
	Receive authentication code via phone	
	Text message	
	You will receive a code at the following number	
	(***) ***-*125	
	Continue	
	If you've changed phone numbers or carriers from when you previously set up two-factor authentication, please <u>update your settings here</u> .	

8. Select an option to receive the authentication code and click continue

←	\rightarrow	C 1	ĉ	https://api.idmelabs.com/en/multifactor/event/phone/e19da323e37c4dd8adfb12d8f3822a8f/edit	¢
				ID .me + 🞯	
				COMPLETE YOUR SIGN IN	
				Please check your phone for the 6-digit code that we just sent to you at (***) ***-*126.	
				Enter the 6-digit code	
				Didn't receive the code? <u>Send it again</u>	
				Go back Continue	
				If you've changed phone numbers or carriers from when you previously set up two-factor authentication, please <u>update your settings here</u> .	
				What is ID.mo? I Terms of Service I Privacy Policy	

9. Enter the 6-digit code and Click continue. You will see the below screen 'You are now returning to your VA application'

$\leftarrow \rightarrow \times \triangle$	https://api.idmelabs.com/en/respond/saml		🍖 C	4	Ľ
		ID .me + 🞯			
		You are now returning to your VA application			

10. You will be redirected to LGY Hub and see the gearbox based on your affiliation. For example, a user with both inspector and appraiser role will see the screen below

An official website of the United States government <u>Here's how you know</u>					
۷	/A Loan Gu	iaranty			Welcome, <u>Ches</u> Help Sign C
	SAH SAR LSAM Training SAR TPSS Training	Pending & Suspe LIN Ass Dat	ID: Status: A/Y ended Assignments ignment Upload	Builder Report Q Search Guaranty Percert Maximize the calculator State County County Loan Limit	tage Calculator
	Public Tools Guaranty Calculator	Helpful Links Lenders Handbook CAIVRS	AccessVA AccessVA Home Register an Account	Get Help	A 😡 U.S. Departmen of Veterans Alfa

3 How to View/ Update user profile

3.1 View personal information

1. After successful sign in, when you are on the LGY Hub main page, click on your name in the welcome message on right hand corner.

Access Manager Access Manager Announcements Builder Report Marimize for more search options SIM SAH SAH SAH Sak Sak Sak Submit SAR LSAM Training SAR TPSS Training Condo Report Garanty Percentage Calculator Maximize for more search options Name (optional) State Name Select - \$ County Select state first \$ Name Select Submit County Select state first \$ County Select state first \$ Name Select Submit State State County Select state first \$ County Select \$ <th>An official website of the United States government Here's how you know</th> <th></th> <th></th>	An official website of the United States government Here's how you know		
Information Solution Image: State Stat	VA Loan Guarar	nty	
	LGY Admin SIM SAH WebLGY SAR LSAM Training SAR TPSS Training	S/20/2019: *** NEW *** VIP and LGY web sites down 5/21 from 8pm to 10pm Condo Report Maximize for more search options Name (optional) State Name Submit Veterans Information Solution Search by SSN or file number:	Maximize for more search options Name (optional) State Name State Submit Guaranty Percentage Calculator Maximize the calculator for a full calculation State County Select state first County Select state first County County Select state first Announcements Help Tickets

You will be redirected to User Profile. You can view your Personal Information – Name and Last four of you SSN.

Under Account Information you can view your User ID, affiliation, user type(s) (for external users), account status, and last login date and time. User type (s) is only available for external users and lists all the roles the user has in LGY Hub. Account status shows if the user is Active or Inactive.

The personal information is read- only and is obtained from Access VA. If you click on the 'i' icon next to your Name or SSN, you will see guidance on how to access Access VA and manage your personal information.

My Profile page for Internal user



My Profile page for External user

An official website of the United Stat	vsgovernment <u>Henrik how you know</u> ∽	Welcome <mark>, Ch Help Sign</mark>
LGY Hub > My Profile My Profile Contact Information Affiliate Information	My Profile Personal Information Name: Chester Smith SSN: ******1111 Account Information User ID: Userid User Affiliation: VA Affiliate User Type(s): Appraiser, Inspector Active: Yes Account Status: Active Last Login: 1/28/2019 12:52 PM Last Login: 1/28/2019 12:52 PM	

3.2 View/ Update Contact information

2. Click on Contact Information link in the left navigation. You will see the contact information form. The form is editable, and you can edit and update the information by clicking the Submit link.

Contact information form for internal users

Internal users can view and update the Job title, User station, email address, primary and secondary phone number, phone number type and extension. User station, email address, primary phone number and primary phone number type are required fields, all other fields are optional. Fill in all the required fields and submit to update the contact information. You will see an error and the required field will be highlighted in red if you attempt to leave the field blank and submit the form.

	V	A Loop Guaranti	Welcome, <u>S</u>
	v	A Loan Guaranty	Help Sigr
LGY Hub > My Profile > Contact In	formation		
My Profile	Contact Information		
Contact Information			
	Job Title (optional)		
	Business analyst		
	User Station		
	ALBUQUERQUE		
	Email Address		
	Email Address Required		
	Email Address		
	Primary Phone Number		
	Required	Extension (optional)	
	Primary Phone Number	Extension	
	• Primary Phone Type		
	- Select -		
	- Jelett -		
	Secondary Phone Number (optional)	Extension (optional)	
	Secondary Phone Number	Extension	
	Secondary Phone Type (optional)		
	- Select -		
	Submit Reset Form		

You will see a Profile Update success message in green when you successfully update the contact information for an internal user

An official website of the United States government Here's how you know V			
	VA Loan Guaranty		Welcome, <u>Fakeva</u> Help Sign Out
	LGY Hub > My Profile > Contact Info	rmation	
		Contact Information	
	Contact Information	Profile Updated Your profile information was updated su	iccessfully.
		Job Title (optional) title	
		User Station	
		ALBUQUERQUE	
		Work Email 🕚	
		test@test.test	
		Primary Phone Number	Extension (optional)
		(555) 555 - 5555	Extension
		Primary Phone Type	
		Home 🗘	
		Secondary Phone Number (optional)	Extension (optional)
		Secondary Phone Number	Extension
		Secondary Phone Type (optional)	
		- Select - 🔶	
		Submit	

Contact Information page for External users

External users can view and update the Job title, email address, primary and secondary phone number, phone number type and extension. Email address, primary phone number, primary and phone number type are required fields, all other fields are optional. Fill in all the required fields and submit to update the contact information. You will see an error and the required field will be highlighted in red if you attempt to leave the field blank and submit the form.

VAL	oan Guaranty		Welcome, <u>Lyndon</u> Help Sign Out
<u>LGY H</u>	ub > <u>My Profile</u> > Contact	Information	
1	ly Profile	_ Contact Information	
	Contact Information		
Ā	filiate Information	Job Title (optional)	
		Job Title	
			-
		Email Address Required	
		Email Address	1
		Email Address	J
		Primary Phone Number Required	Extension (optional)
		Primary Phone Number	Extension
		Think y Hole Number	
		Primary Phone Type	
		- Select -]
			-
		Secondary Phone Number (optional)	Extension (optional)
		Secondary Phone Number	Extension
		Secondary Phone Type (optional)	
		- Select -]
]
		Submit Reset Form	

You will see a Profile Update success message in green when you successfully update the contact information for an internal user

	VA Loan	Guaranty	Wela He
<u>YHub</u> > <u>MyProfile</u> > Contact			
My Profile	Contact Information		
Contact Information			
Affiliate Information	Your profile Updated Your profile information was upda	ted successfully.	
	Job Title (optional)		
	APPRAISER		
	Email Address		
	fake@fake.com		
	Primary Phone Number	Extension (optional)	
	(555) 555 - 5555	Extension	
	Primary Phone Type		
	Cell	\$	
	Secondary Phone Number (optional)	Extension (optional)	
	(555) 666 - 6666	Extension	
	Secondary Phone Type (optional)		
	Home	\$	
	Submit Reset Form		

3.3 View/ Update User Affiliation for External users

3. Click on Affiliate Information link from the left navigation. You will see the affiliate information form.

The form will have your affiliate type selected (as you set it up during registration) and your affiliate ID will be displayed. If you have multiple roles you will see them all checked and respective Affiliate ID will be displayed. You can add or remove affiliation by selecting the checkbox next to to affiliate type.

You can only update your affiliation once every 30 days. The affiliate form will be disabled if you have made a change within last 30 days

	VA Loan Guaranty	Welcome, <u>Cl</u> Help Sig
<u>SY Hub</u> > <u>My Profile</u> > Affiliate My Profile	Affiliate Information	
Contact Information Affiliate Information	Form Disabled Your affiliations have changed within the last 30 days and may not be modified.	
	Appraiser (optional)	
	Appraiser ID 1111111	
	Inspector (optional)	
	Inspector ID 2222222	
	Lender (optional)	
	LAPP/SAPP SAR (optional)	
	Other Requester (optional)	
	Submit Reset Form	

4 Registered User Account

4.1. User's account is in Active Status

When you successfully log on to LGY HUB your desktop will display. The applications you have access to will be on the left.

Here's how you know ~		
VA Loan Guaran	ity	Welcome, Help Sign Out
Access Manager LGY Admin SIM SAH WebLGY	Announcements C Announcements	Builder Report Maximize for more search options Name (optional) Name - Select - Submit
SAR LSAM Training SAR TPSS Training Loan Guaranty Reports	Condo Report Maximize for more search options Name (optional) State Name Select - \$ Submit	Guaranty Percentage Calculator Image: Calculator for a full calculation Maximize the calculator for a full calculation State State State County Select state first County Loan Limit \$484,350.00
	Veterans Information Solution Search by SSN or file number:	Admin Gear 🗭 Announcements Help Tickets Jobs Users

4.2. User's Account is in Inactive Status

You will see the below message when log on to LGY Hub if your account is in inactive status



4.3. User is in Terminated Status

You will see the below message when log on to LGY Hub if your account is in terminated status

VA Loan Guaranty	Welcome, Help Sign Out
Account Terminated Your account has been temporarily terminated. Please <u>submit a ticket</u> to our helpdesk.	

4.4. Lender/Servicer who has registered as a new user will need to be validated by their company admin and will see the message below

	VA Loan Guaranty	Welcome, <u>JUANITA 🝐</u> Help Sign Out
company :		stful and is pending approval from your company's administrator (admin). You will receive an e-mail when your account has been activated. Please contact y

4.5. Lender/Servicer who has been terminated by company's L/S Admin has the option to reactivate yourself

User must reenter the Lender or Servicer ID and PIN. Logged in user to this status will get below message

VA Loan Guaranty		Welcome, TRUDY 🔥 Help Sign Out
	Your account has been inactivated due to a validation change. Please enter your current affiliate ID and PIN to get reactivated. If your employer has been changed please enter the new employer's ID and PIN. Contact your company admin for more information.	
	Lender PIN:	
	PIN Submit Reset Form	

4.6. Lender/Servicer who has been inactivated by a batch process will get below message with option to reactivate themselves

User must reenter the Lender or Servicer ID and PIN.

VA Loan Guaranty		Welcome, <u>JAMES</u> Å Help Sign Out
	Inactive Account You did not validate your account by the 90 day mark and your account has expired. If you still work with the company you were an admin for and you are requesting reactivation please enter your ID and PIN and click Submit to continue. Servicer ID: Required ID	
	Servicer PIN: PIN Submit Reset Form	

4.7. Lender/Servicer who has done self-reactivation must be re-validated by the company's Admin.

You will see the below message when you log on to LGY Hub if your account is waiting for employer Admin to activate or validate your account.

	7	VA Loan Guar	Welcome, 🔤 📤 Help Sign Out
Thank You		17	
our registration or res		at from your company's administra	an e-mail when your account has been activated. Please contact your company admin for more information.
Name	Email	Phone	
-		(000) 000-0000	
	And the Real Property lies, and	inc. description	
and the second	The second second	1000 000 0000	
-	Statement of the other of		
	The Revenue Property and		
-	The second second second		

5 How to access LGY applications (Web LGY, SIM etc) in LGY Hub

After a successful login, the system redirects both internal and external users to LGY Hub main page. All the LGY applications that you have permissions to access based on your role appear as links in the left navigation menu. Clicking on an application link will open it in a new window.

For example, the screen below shows the LGY Hub main page for an internal user. All the LGY application links that this user has permission to access display in the left navigation menu. If the user clicks on the webLGY link, the application will open in a new window, as shown in the second screenshot.

VA Loan Guara	nty				Welcome, <u>S</u> Help Sigi
Access Manager	Builder Report	Guaranty Percen	-		
LGY Admin	Q <u>Search</u>	Maximize the calculator	r for a full calculation		
SIM		State	State	+	
SAH		County	County	\$	
WebLGY		County Loan Limit	\$484,350.00		
SAR LSAM Training	Veterans Informati	ion Solution 🛛 🖉			
SAR TPSS Training	Search by SSN or file numb	er:			
Credit Standards Course		Q			
Loan Guaranty Reports					
Public Tools Help	ful Links A	accessVA G	et Help	VA	U.S. Departme
Guaranty Lende	rs Handbook A	ccessVA Home Fr	equently Asked		

	C Holp	Username February 05, 2019
ICCA PERSONNESS AND	APPEALS ADMIN CONTACT RLC Available Functionalities	
o recently accessed Loans	Obtain New VA Ioan number (LIN) for IRRRL Order IRRL Eligibility Links Search/Jucomated Certifi Eligibility Obtain New VA Ioan number (LIN) Request Appraisal Create Record Loan Links Enter New Loan Loan Inquiry Create Record Enter New Loan Loan Inquiry Search/ Enter New Loan Advanced Search Search/ Reports Appraisal by External User Search Loan Review Search Funding Fee Enquiry Funding Fee Enquiry Funding Fee Enquiry Funding Fee Search Coan Review Search Coan Review Search Funding Fee Enquiry Funding Fee Feenquiry Funding Fee Feenquiry Funding Fee Feenquiry Funding Feenq	Vetaran SSN / Service Number Update Person Data tatus tatus tatus Katus
WARNING is a Federal crime to knowingly provide false or misleading informatic for the home loan program. Español (VA Forms Pacifies Locator Contact the VA Prequenty Asked Guestone (FAGs) Pricage Palicy Web Palicies & Important Links Annual Petformance and Accountacity Report Fréadom of Information Act (Samal Business Contact). Site Map Fritador (With House) (UAA Freadom Corps	on in order to establish eligibility	

6 Appraiser Gear/WorkSpace

6.1. Compacted View

When a user with Appraiser role logs in LGY Hub, they will see the LGY Hub main page with Appraiser Gear (Appraiser Workspace) in the gear box in its compacted view.

Appraiser's Name, Appraiser ID and Status (Active: Yes or No) is displayed. Pending and Suspended assignments table displays a short-list (up to five cases) of the appraiser's individual workload. Pending assignments are defined as those with a status of Out for Appraisal. Suspended assignments are the cases with a status of Suspended (Suspended for Additional Information). Suspended cases display with an alert icon next to the LIN Number.

From this listing of pending and suspended cases, the appraiser may click on the LIN to view case assignment summary. 'See more' link is displayed if the appraiser has more than 5 pending/ suspended cases. Clicking on 'See more' link will take the appraiser to the Appraiser Workspace.

For liquidation appraisals, if five full business days have passed, not counting the day the liquidation report was ordered and no appraisal has been uploaded, the system will flag the report as Late after 11:59 pm on the 5th full business day and display a LATE report indicator on the same line as the LIN. The Late Report message will be removed when an appraisal has been associated with the record.

When the appraiser's license is expiring within 30 days, the page will also display a notice indicating the license number, expiration date and state as shown in the screen below.

SAR LSAM Training	Name: TEST 0	Orkspace	75 Status: A / Y	Builder Re	eport ore search options	G
SAR TPSS Training	ξ	& Suspended Ass Assignment Date	1.1.1	Name (option		¢
	<u>11-11-1-1111111</u>	09/24/2018	Available	_		Submit
	<lin #=""></lin>	11/05/2018	Required	_		
	<lin #=""></lin>	11/05/2018	Required		Percentage Ca calculator for a full c	
	<lin #=""></lin>	11/05/2018	Available	_	State State	\$
	<lin #=""></lin>	11/05/2018	Required	_		
	The following licens	se(s) will expire with Expiration Dat		County Los	County County an Limit \$484,350	-
	XX123458	02/15/2019	CA			
	For more information Business Profile	on on the licenses, g	o to <u>Personal /</u>	_		
	Find assignments	by LIN:	٩			
Public Tools	Helpful Links	Access	7A	Get Help	VA	U.S. Department of Veterans Affairs
Guaranty	Lenders Handbook	AccessVA	Home	Frequently Asked Questions		
Calculator						

Appraiser can also look up a case by LIN ID using the 'Find assignments by LIN' look up field.

6.2. Full View

Appraiser may click on the expand icon (arrow icon on the right-hand corner on Appraiser gear) to get access to the full view of Appraiser Workspace with complete functionality.

They will be able to view their Name, appraiser ID, status and availability status in read only format. They will also see the list of Assignments cancelled in the past 72 hours and complete list of Pending and Suspended assignments.

The left navigation menu displays links to personal/ business profile, geographic areas, unavailability dates and locate cases.

VA Loan Guaranty					Welcome, <u>Wood</u> Help Sign Out
LGY Hub > Appraiser Workspace Appraiser Workspace Personal/Business Profile Geographic Areas	Appraiser Name: Appraiser Status: A Assignments (Total assignments: 0	ctive	Apprais	er ID: 111111 er Availability Status: Av OUIS	vailable
Unavailability Dates	LIN Assignme	nt Date Stat	us / Disposition	Appraisal Type	Property Address
Locate Cases			No assignmen	ts found.	1
Find assignments by LIN:	Pending and Si Maximum weekly ass Total assignments: 5	•	signments Appraisal		Sales Contract
	LIN	Date	Туре	Property Address	Uploaded
	<u>11-11-1-1111111</u>	09/24/2018	LAP	Address	Available
	: <u>kin #></u>	11/05/2018	LAP	Address	Required
	< <u>LIN #></u>	11/05/2018	LAP	Address	Required
	<u><lin #=""></lin></u>	11/05/2018	LAP	Address	Available
	<u><lin #=""></lin></u>	11/05/2018	LAP	Address	Required

6.3. Personal/ Business Profile

Appraiser may click on Personal/ Business profile link in the left navigation on Appraiser Workspace to view their personal information, business contact information and license information.

Licenses table lists all states in which the appraiser is licensed, each license number and expiration date. However.

All the data is read only and any modifications may be made by VA users through SIM - TBD

A Loan Guaranty				Welcome, <u>Wood</u> Help Sign Out
<u>GY Hub</u> > <u>Appraiser Workspace</u>	> Personal/Business Profile			
Appraiser Workspace	Appraiser Name: GUIDE Appraiser Status: Active		oraiser ID: ¹¹¹¹¹¹¹ oraiser Availability Status: Avai	lable
Personal/Business Profile	Personal Informatio	on Business C	ontact Information	
Geographic Areas				
Unavailability Dates	Gender M	Address	Address	
Locate Cases	Race W	Rep Code	11111	
Find assignments by LIN:		Email	fake@fake.com	
xx-xx-xx0000000 Q		Work Phone	(555) 555 - 5555	
		Cell Phone		
		Home Phone		
		Fax		
	Licenses			1
	License Type	License Number	License Expiration Date	License State
	Licensed	XX123456	02/15/2019	CA
	Certified Residential	XX123456	01/31/2020	ТХ

6.4. Geographic Areas

Appraiser may click on Geographic Areas link in the left navigation to review all geographic areas where they are authorized and entered in the system as available to work.

VA Loan Guaranty				Welcome, <u>Woodrow</u> Help Sign Out
LGY Hub > Appraiser Workspace Appraiser Workspace Personal/Business Profile	Appraiser N	lame: GUIDE USER tatus: Active		ID: 111111 Availability Status: Available
Geographic Areas	State	County	City	Last Assignment Date
Unavailability Dates	- тх	BEXAR		11/05/2018
Locate Cases	ТХ	COMAL		10/23/2018
Find assignments by LIN:	TX	GUADALUPE		11/05/2018
10(-10(-1(-)(0)000000) Q	ΤХ	KENDALL		11/05/2018
	ТХ	WILSON		10/29/2018

6.5. Unavailability Dates

Appraiser may click on Unavailability Dates in the left navigation review current availability status and most recent unavailability history

VA Loan Guaranty		Welcome, <u>Woodrow</u> Help Sign Out
LGY Hub > Appraiser Workspace >	Unavailability Dates	
Appraiser Workspace	Appraiser Name: WOODROW P JEFFERSONDL Appraiser Status: Active	PPR Appraiser ID: 5003975 Appraiser Availability Status: Available
Personal/Business Profile	Latest Unavailability History	
Geographic Areas		
Unavailability Dates	Unavailable Dates	
Locate Cases	Reason for Unavailability	
	Requested by Appraiser	
Find assignments by LIN:		

6.6. Locate Cases

Appraiser may click on the Locate cases in the left navigation to view appraiser's individual case assignments.

Assignments canceled in past 90 days

YHub > Appraiser Workspace >	Locate Cases > Assignment Locate Cases >	ients Canceled in t	he Past 90 Days					
Appraiser Workspace	Appraiser Name: GU Appraiser Status: Ac		Appraiser ID: 111111 Appraiser Availability Status: Available					
Personal/Business Profile	Assignments Canceled in the Past 90 Days							
Geographic Areas	Total assignments: 1							
Jnavailability Dates	LIN	Assignment	Status /	Disposition	Appraisal	Property Address		
ocate Cases		Date	Disposition	Date	Туре	Address		
Canceled in the Past 90 Days All in the Past 90 Days Appraisal Uploaded in the Past 30 Days	<u>11-11-1-1111111</u>	10/23/2018	Request Canceled by VA	02/01/2019	LGI	Address		

All assignments in past 90 days

<u> SY Hub</u> > <u>Appraiser Workspace</u> >	Locate Cases > All Assi	gnments in the Pas	t 90 Days			
Appraiser Workspace	Appraiser Name: GUIDE USER Appraiser ID: 111111 Appraiser Status: Active Appraiser Availability Si				i tatus: Available	
Personal/Business Profile	All Assignment					
Geographic Areas	Total assignments: 1					
Unavailability Dates	LIN	Assignment	Status /	Disposition	Appraisal	Property
Locate Cases		Date	Disposition	Date	Туре	Address
Canceled in the Past 90 Days			Appraisal	02/06/2019	IND	Address
All in the Past 90 Days	<u>11-11-1-1111111</u>	11/26/2018	Pending Review			
Appraisal Uploaded in the Past 30 Days						

Assignments with appraisals uploaded in past 30 days

LGY Hub > Appraiser Workspace	> Locate Cases > Assign	ments with Appraisa	als Uploaded in th	e Past 30 Days		
Appraiser Workspace	Appraiser Name: (Appraiser Status: /		Appraiser ID: <u>1111111</u> Appraiser Availability Status: Av			le
Personal/Business Profile	Assignments with Appraisals Uploaded in the Past 3				t 30 Davs	
Geographic Areas	Total assignments: 1					
Unavailability Dates	LIN	Assignment	Status /	Disposition	Appraisal	Property
Locate Cases		Date	Disposition	Date	Туре	Address
Canceled in the Past 90 Days			Appraisal			
All in the Past 90 Days		11/26/2018	Pending Review	02/06/2019	IND	
Appraisal Uploaded in the Past 30 Days						

6.7. Assignment Summary

Authorized appraisers access an appraisal case and view the case assignment summary by clicking on the LIN ID from the appraiser workspace. The Appraisal Assignment Summary page gives the appraiser an overview of the appraisal record, a place to upload documents and retrieve the most recently uploaded appraisal and sales contract.

Appraisers will only be able to upload XML Appraisal Report Files with embedded PDF.

The next figure shows the appraiser assignment summary page.

Assignment Summary		gnment Date: 05/22/2020 RLC: 362 us: Out for Appraisal Status Date: 05/22/2020
AAPP Questions	- Requester Details	Property Description & Purchaser
1805	-	Details
Correspondence History	Name: CREDIT UNION	Street Number
Assignment Details	 ID: Request received date: 05/22/2020 	710
Notes	Assignment Details	Address Line One
ind assignments by LIN:	Date of last update: 05/22/2020	COUNTY ROAD COMM
xx-xxx-xxxxxxx Q	Sale Price: \$343,300.00	Address Line Two (optional)
	Legal Description	Address Line Two
	NONE AVAILABLE	City
		80.0076
		County:
		State: TEXAS
		Zip
		Purchaser Name:
	Docu	ments Upload
	Appraisal Report	
	Choose File No file selected	
	Sales Contract	
	Choose File No file selected	



Documents Upload History

Date Uploaded/ Generated	Document Type	Document Name	Revision Comments	Corresp. Type	User Preparing Corresp.
05/22/2020 10:19:34 CDT	Sales Contract	Sales Contr act Addend um	N/A	DOCRECD	HELDIV CHEN
05/22/2020 10:18:55 CDT	Sales Contract	Sales Contr act	N/A	DOCRECD	10.001040

Appraiser will see a confirmation message after successfully uploading an appraisal report/ sales contract and/ or updating the assignment summary. A log entry will be added to the Documents upload history table.



Appraiser will see an error message if they try to upload a file other than type xml for appraisal report

LGY Hub > Appraiser Workspace Assignment Summary	Assignment Number: Assign	ment Date: 11/05/2018 RLC: : : Appraisal Pending Review Status Date: 02/15/2019
View / Print Documents Correspondence History Assignment Details	Unable to submit The page was not saved. Please correctext.	ct the issues found for the particular field(s) noted in red
Notes Find assignments by LIN:	Requester Details Name: ID: Request received date: 11/05/2018 Assignment Details Date of last update: 02/15/2019 Refinance Amount: Legal Description: 2 FAMILY	Property Description & Purchaser Details Street Number: Address Line One: Address Line Two: (optional) City: County: State: Connecticut Zip: Owner Name: ERIC
	Docun	nents Upload
	Appraisal Report: Choose File account_status_2.JPG Only XML files may be uploaded for Appraisal Revision Comments:	Reports.

Appraiser will see an error message if they try to upload an unsupported file type for sales contract. The supported file types are .pdf, .doc, .docx, .xlsx, .xls, .tif, .tiff, .gif, .jpg, .jpeg and .png file extensions.

View / Print Documents		
Correspondence History	Unable to submit	
Assignment Details	The page was not saved. Please correct the text.	e issues found for the particular field(s) noted in red
Notes	Requester Details	Property Description & Purchaser
	-	Details
Find assignments by LIN:	Name:	
	ID:	Street Number:
	Request received date: 11/26/2018	
	Assignment Details	Address Line One:
	Date of last update: 02/06/2019	
	Sale Price:	
	Legal Description:	Address Line Two: (optional)
		City:
		County:
		State: Texas
		Zip:
		Purchaser Name:
	Documer	nts Upload
	Appraisal Report:	
	Choose File No file chosen	
	Revision Comments:	
	Sales Contract:	
	Choose File New Text Document.txt	
	Only .pdf, .doc, .docx, .xlsx, .xls, .tif, .tiff, .gif, .jpg Sales Contract.	g, .jpeg, and .png file extensions are supported for

6.8. AAPP Questions

The Assisted Appraisal Processing Program (AAPP) allows completion of an appraisal report based solely on information gathered by a person with whom the VA fee panel appraiser has an agreement with for such services. A VA fee panel appraiser participating in the AAPP process must continue to follow all applicable VA statutes, regulations, policies, and policies and procedures.

Lenders indicate whether the VA appraisal can be prepared under AAPP. The assigned VA fee panel appraiser must indicate if the appraisal report was prepared under AAPP. If the AAPP is used on an appraisal, the assigned VA fee panel appraiser indicate if the assisting individual is an appraiser trainee, non-VA appraiser or VA appraiser.

<u>LGY Hub</u> > <u>Appraiser Workspace</u> >	49-49-6- Appraisal Assistance Pro	cessing Program	
Assignment Summary	Assignment Number: 49-49-6 Appraisal Type: LAPP-Origination	Assignment Date: 05/22/2020 Status: Out for Appraisal	RLC: 362 Status Date: 05/22/2020
AAPP Questions			
1805	Will the Assisted Appraisal Processing P	rogram (AAPP) be used	
Correspondence History	for this appraisal?	······································	
Assignment Details	Yes	\$	
Notes	Assisted Appraisal Processing Program	Туре	
Find assignments by LIN: xx-xx-x-xxxxxxx	- Select -	\$	
		Submit Reset	

The next figure shows the AAPP page.

6.9. 1805

This page is used to view and print the 1805 Request for Determination of Reasonable Value. Other documents, such as the appraisal report and sales contract, are viewed on the correspondence history page.

The next figure shows the 1805 page.

				Assignment D Status: Out for	1 1		e: 05/22/2020	
AAPP Questions <u>Vie</u>	w/Print							
1805								
Correspondence History								
Assignment Details							OMB Control No.: 2900-0045	
Notes							Respondent Burden: 12 minutes Expiration Date: 07/31/2020	
	Department of Veterans			REQUEST FOR DETER	RMINATION OF REASON			
ind assignments by LIN:	1. CASE NUMBER: LAPF 2. PROPERTY ADDRESS County:		code and county):	3. LEGAL DESCRIPTIO NONE AVAILABLE	IN:	4. TITLE LIMITATIONS COVENANTS:	S AND RESTRICTIVE	
xx-xx-x-xxxxxxxx Q	5A NAME AND ADDRESS OF PERSON OR FIRM MAKING REQUESTAPPLICATION:					6. LOT DIMENSIONS: 1. IRREGULAR: 2. ACRES: 7. UTILITIES: ELECTRIC: GAS: WATED: SEMED:		
	5B. EMAIL ADDRESS (to be notified when appraisal uploaded):			ed):		WATER: SEW 1. D RANGE/ 4 OVEN	A. CLOTHES 7. VENT WASHER FAN	
						2. DREFRIG. 5. DRYER 8. DWA CARPE 0 5. DISH 6. DGARBAGE WASHER DISPOSAL		
	STATUS	10. BUILDING TYPE: Single Family	11. FACTORY FABRICATED No	12A. NO. OF BUILDINGS: 0	12B. NO. OF LIVING UNITS: 1	13A. STREET ACCESS:	13B. STREET MAINTENANCE:	
	14A. CONSTRUCTION WARRANTY INCLUDED (if yes, complete items 14B and 14C) No	?	14B. NAME OF WARRANTY PROGRAM:	14C. EXPIRATION DAT	E: (month, day, year)	15. CONSTRUCTION	COMPLETED: (month, year)	
	16. NAME OF OWNER:		17. PROPERTY:			18. RENT (if applicable	e):	
I	19. NAME OF OCCUPAN		20. TELEPHONE NO.:	21. NAME OF BROKER		22. TELEPHONE NO.:		
	23. KEYS AT: (address)		24. ORIGINATOR'S IDENT NO.:	25. SPONSOR'S IDENT	NO.:	26. INSTITUTIONS CA 8040918347	SE NO.:	
	27. PURCHASER'S NAM			section 805 of the Civil Righ VA finds there is noncomplia violator.	s prohibit discrimination becau . Numerous State statutes and ts Act of 1968 prohibits discrim ance with any antidiscriminatio	ause of race, color, religion, sex, or national origin in the sale or and local ordinances also prohibit such discrimination. In addition, noninatory predictors and connection the firming of occusing. If film laws or regulations, it may discontinue business with the		
I				ON (Complete items 28A				
	28A. NAME AND ADDRE OF BUILDER		28B. VA BUILDER ID NO.:	28C. TELEPHONE NO.:	28D. NAME AND ADDR OF WARRANTOR:		28E. TELEPHONE NO.:	
I	29. APPLICABLE POINT	OF	30. ANNUAL F	REAL ESTATE TAXES	32. LEASEHOLD CASE	S (Complete if applicable	e)	
	CONTACT INFORMATIC Name:	N	31. MINERAL	RIGHTS RESERVED? No	32A. LEASE IS:	32B. EXPIRES: (Date)		
	Phone: Email:	_				32C. ANNUAL GROUN	ND RENT:	
	33A. SALE PRICE OF PF \$343,300.00		33. IS BUYER PURCHASING LOT SEPARATELY? No	34. REFINANCING AMO LOAN:	DUNT OF PROPOSED	35. PROPOSED SALE Yes	CONTRACT ATTACHED?	
I				CERTIFICATION FOR S	UBMISSION TO VA	1		
I	On receipt of "Notice of V	alue" or advice	from the Department			t be issued, we agree to	forward to the appraiser the	
	approved fee which we ar	re holding for th	is purpose.	37. TITLE:	38. TELEPHONE NO .:	2	39. DATE:	

: 41. NAME OF APPRAISER: SUPERSEDES VA FORM 26-1805, APR, 2014, WHICH WILL NOT BE USED. VA FORM JUL 2017 26-1805

6.10. Correspondence History

Appraiser may click on Correspondence History link in the left navigation to upload non-appraisal report/sales contract documents and review documents previously uploaded. Document upload history displays all document uploaded by the appraiser and can be viewed by clicking on the document type link. In addition, appraisers have access to the following documents, and all addendum of the document, uploaded by a Lender, for all appraisal types:

- Construction Exhibits
- Post Construction Inspection
- Repair Inspection Report
- Sales Contract
- Other

The next figure shows the correspondence history page.

VA Loan Guaranty			Welcome, <u>Woodrow</u> Help Sign Out
LGY Hub > Appraiser Workspace >	> Correspondence		
Assignment Summary	Assignment Number: Appraisal Type: LAP-Refinance	Assignment Date: 11/05 Status: Appraisal Pendin	5/2018 RLC: : ng Review Status Date: 02/15/2019
View / Print Documents		De sum en te Unite d	-
Correspondence History		Documents Upload	IS
Assignment Details	Document Type:		
Notes	Repair Inspection Report	\$	
Find assignments by LIN:	Repair Inspection Report		
200-30-30-30-30-30-30-30-30-30-30-30-30-3	Post Construction Inspection Rep	ort	
	Construction Exhibits		
	Other		

Documents Upload History

2 Correspondence(s)

Date Uploaded/ Generated	Document Type	Document Name	Revision Comments	Corresp. Type	User Preparing Corresp.
02/15/2019 12:49:35 CST	Post Construction Inspection Report		N/A	DOCRECD	WOODROW
02/15/2019 12:49:12 CST	<u>Appraisal</u> <u>Report</u>		N/A	DOCRECD	WOODROW

User will see an upload success message after successfully uploading a file

VA Loan Guaranty		Welcome, <u>Woodrow</u> Help Sign Out
LGY Hub > Appraiser Workspace >	> Correspondence	
Assignment Summary	Assignment Number: Appraisal Type: LAP-Refinance	Assignment Date: 11/05/2018 RLC: Status: Appraisal Pending Review Status Date: 02/15/2019
View / Print Documents		
Correspondence History	Upload Success Successfully uploaded file	
Assignment Details	ouccession, aproduce me	
Notes]	Documents Uploads
Find assignments by LIN:	Document Type: Repair Inspection Report	\$
	File to Upload: Choose File No file chosen	
		Submit Reset Form

Documents Upload History

Date Uploaded/ Generated	Document Type	Document Name	Revision Comments	Corresp. Type	User Preparing Corresp.
02/15/2019 12:54:24 CST	Repair Inspection Report		N/A	DOCRECD	WOODROW
02/15/2019 12:49:35 CST	Post Construction Inspection Report		N/A	DOCRECD	WOODROW

Appraiser will see an error message if they try to upload an unsupported file type. Supported file types are .pdf, .doc, .docx, .xlsx, .xls, .tif, .tiff, .gif, .jpg, .jpeg and .png file extensions.

The appraisal report must be a .pdf document and the sales contract must be a .xml document.

VA Loan Guaranty	Welcome, <u>Woodrow</u> Help Sign Out
LGY Hub > Appraiser Workspace >	Locate Cases > Assignments with Appraisals Uploaded in the Past 30 Days > Correspondence
Assignment Summary	Assignment Number: Assignment Date: 11/26/2018 RLC: Appraisal Type: IND-Origination Status: Appraisal Pending Review Status Date: 02/06/2019
View / Print Documents	
Correspondence History	Documents Uploads
correspondence history	
Assignment Details	Document Type:
Notes	Repair Inspection Report
Find assignments by LIN:	File to Upload: Choose File New Text Document.txt Only .pdf, .doc, .docx, .xlsx, .xls, .tif, .tiff, .gif, .jpg, .jpeg, and .png file extensions are supported. Submit Reset Form

Documents Upload History

34 Correspondence(s)					
Date Uploaded/ Generated	Document Type	Document Name	Revision Comments	Corresp. Type	User Preparing Corresp.
02/06/2019 09:35:43 CST		-	N/A	DOCRECD	WEBLGY.BATCHUSER
02/06/2019 09:00:11 CST	<u>Sales</u> Contract		N/A	DOCRECD	WOODROW

6.11. Assignment Details

Appraisers who are authorized to access an appraisal case may view a case information details. The purpose of the Appraiser Assignment Detail page is to give the appraiser a read-only overview of the appraisal record.

Loan Guaranty			Welcome, <u>Woodrow</u> Help Sign Out
,			neth pPu out
b > Appraiser Workspace >	Locate Cases > Assignme	nts with Appraisals Uploader	d in the Past 30 Days > > Details
ignment Summary	Assignment Number: Appraisal Type: IND-0	-	nent Date: 11/26/2018 RLC: Appraisal Pending Review Status Date: 02/06/2019
/ Print Documents			
respondence History	Assignmer	nt Description	NOV/SAR Information
signment Details	Address:		CRV/NOV expiration date:
signment Detaits			NOV issue date:
tes	County:	TRAVIS	SAR name and ID:
	Legal description:	TEST	Address:
assignments by LIN:	Proposed/existing	E. (all a	Phone number:
	structure:	Existing	Email:
x+10x+1x+1000000000 Q	Request received date	: 11/26/2018	Email.
	Appraisal	Information	Requester Information
	Арргаізаі	mormation	Appraisal originator /
	Fee appraiser value	s	Requester type:
	estimate:	\$	Requester name and
	Expiration date:		ID:
	Report date:		
	Upload date:	02/06/2019	
	Assignment date:	11/26/2018	Address:
	Appraiser name and	TEST GUIDE USER -	
	ID:		
			Lender loan number:
	Appraiser address:		Sponsor name and ID: -
			Appraisal requested TESTER
	Appraiser phone		by:
	number:	tele of the second	
	Appraiser email:	fake@fake.com	
		Purchaser/Ov	vner Information
	Purchaser / Owner na	me:	
	Address:		
	Sale price of property:		
	Refinancing amount o		S
	Is the buyer purchasin	ig the lot separately?	No
		Property	Information
	Title Limitations and R	estrictive Convenants:	
	Lot Dimonsions		Source of Utilities

6.12. Notes

Appraisers may add notes related to the appraisal. All notes added by the appraiser are viewable by authorized VA users; however, only notes that are indicated public may be viewed by other non-VA users. The appraiser may select to make a note Public at the time it is entered.

VA Loan Guaranty		Web	come, <u>Woodrow</u> Help Sign Out
LGY Hub > Appraiser Workspace >	Locate Cases > Assignments with Apprai	isalsUploaded in the Past 30 Days >	> Notes
Assignment Summary	Assignment Number: Appraisal Type: IND-Origination	Assignment Date: 11/26/2018 RLC: Status: Appraisal Pending Review Status Date	te: 02/06/2019
View / Print Documents			
Correspondence History		Add Note	
	Public Access Indicator		
Assignment Details	Note Type:		
Notes			
	- Select -	\$	
Find assignments by LIN:	Note Text: 🕕		
xx-xx-x-x-xxxxxx Q	Note Text		
	Note lext		
		Add Note Reset Form	

Notes History

Date	Note	Public Indicator	Author
01/15/2019 13:49:43 CST	test	Yes	
11/29/2018 09:21:26 CST	public indicator checked	Yes	
11/29/2018 09:21:08 CST	not public note by appraiser	No	
11/29/2018 09:13:26 CST	internal - checked public	Yes	
11/29 Untitled - Paint ST	Add note as a lender	Yes	

Appraiser needs to enter the required fields Note Type and Note Text to add a note. An error will occur if you try to add a note without adding those fields

/A Loan Guaranty			Welcome, <u>Woodrow</u> Help Sign Out
LGY Hub > Appraiser Workspace : Assignment Summary	 Locate Cases > Assignments with Apprai Assignment Number: Appraisal Type: IND-Origination 		Notes RLC: Status Date: 02/06/2019
View / Print Documents Correspondence History Assignment Details	Public Access Indicator	Add Note	
Notes Find assignments by LIN:	Note Type: Required - Select - Note Text: Required	\$	
	Note Text	Add Note Reset Form	

Notes History

6 Note(s)				
Date	Note	Public Indicator	Author	
02/15/2019 13:19:44 CST	test note	Yes		
01/15/2019 13:49:43 CST	test	Yes		

Appraiser will see a success message after adding the required fields to and clicking the Add Note button.

/A Loan Guaranty			Welcome, <u>Woodrow</u> Help Sign Out
LGY Hub > Appraiser Workspace >	Locate Cases > Assignments with Appraisa	ils Uploaded in the Past 30 Days >	> Notes
Assignment Summary	Assignment Number: Appraisal Type: IND-Origination	Assignment Date: 11/26/2018 Status: Appraisal Pending Review	RLC: Status Date: 02/06/2019
View / Print Documents			
Correspondence History	Upload Success		
Assignment Details	Successfully uploaded note		
Notes		Add Note	
Find assignments by LIN: 100-301-30-30000000 Q	Public Access Indicator Note Type: - Select - Note Text: Note Text	\$	
		dd Note Reset Form	

Notes History

6 Note(s)							
Date	Note	Public Indicator	Author				
02/15/2019 13:19:44 CST	test note	Yes					
01/15/2019 13:49:43 CST	test	Yes					
11/29/2018 09:21:26 CST	public indicator checked	Yes					

7 How to access WebLGY as an external user

After successful logging in to LGY Hub, users will be redirected to Loan Guaranty landing page and see the webLGY link in the left navigation. Clicking on the link will redirect the user to webLGY.

For example – the screenshot below shows the Loan Guaranty landing page for a lender and/ or LAPP SAR

WebLGY	Announcer		ď	Builder Repo		C
SAR LSAM Trair	ing No active annou	ncements.		Maximize for more s	1.1	
SAR TPSS Train	ing			Name (optional)	State State	\$
Credit Standard	ls			Name		•
Course						Submit
		ercentage Calculator	ď			
	s	itate State	\$			
	Cor	unty County	•			
	Coi County Loan L	· ·	•			
Public Toole	County Loan L	imit \$484,350.00		et Holn		US Department
	County Loan L	imit \$484,350.00	Ge	et Help	VA	U.S. Department of Veterans Affair
Guaranty	County Loan L	imit \$484,350.00 AccessVA AccessVA	Ge	et Help equently Asked jestions	VA	U.S. Department of Veterans Affair:
Public Tools Guaranty Calculator Builder Search	County Loan L Helpful Links Lenders Handbook	imit \$484,350.00 AccessVA AccessVA Home Register an Account	Ge Fre Qu	equently Asked	VA	U.S. Department of Veterans Affair

The screenshot below shows the Loan Guaranty landing page for a servicer and/ or SAPP SAR

VA Loan Gua	ranty					Welcome, <u>Richard</u> Help Sign Out
WebLGY SAR LSAM Training SAR TPSS Training	No active announceme	Announcements No active announcements. Guaranty Percentage Calculator			t arch options State State	C Submit
	Maximize the calculate State County County Loan Limit	-				
Guaranty Len Calculator CAN Builder Search VA F Milii Allo	pful Links ders Handbook IRS unding Fee Payment System ary Pay and Housing wance Charts appraiser updates	AccessVA AccessVA Home Register an Account AccessVA FAQ Contact AccessVA	Fr Qu Ca Pr	et Help equently Asked uestions ontact us ivacy terans Crisis Line	VA	U.S. Department of Veterans Affairs

8 How to access SAR Training links

All user groups – internal VA employees and external users will have access to SAR training links on the Loan Guaranty Landing page after they successfully login to LGY Hub. SAR Training links – SAR LSAM Training and SAR TPSS training are displayed in the left navigation on the landing page. Clicking on the link will take the user to the SAR training website.

VA Loan Gu	aranty					Welcome, <u>Rich</u> Help Sign C	
WebLGY SAR LSAM Training SAR TPSS Training	Announcement No active announceme	-	ß	Builder Repor Maximize for more se Name (optional) Name			C
	Guaranty Percen Maximize the calculato State County County Loan Limit	r for a full calculator State ¢ County ¢ \$484,350.00					
Guaranty Le Calculator CA Builder Search VA Mi All	elpful Links enders Handbook AIVRS A Funding Fee Payment System ilitary Pay and Housing lowance Charts ee appraiser updates	AccessVA AccessVA Home Register an Account AccessVA FAQ Contact AccessVA	Fre Qu Co Pri	e t Help equently Asked estions ntact us vacy terans Crisis Line	VA (U.S. Departme of Veterans Ath	nt fairs

9 How to access Credit Standards Course (CSC) link

Lenders and LAPP SARs have access to Credit Standards Course. After successful login to LGYHub, Credit Standards Course (CSC) link is displayed in the left navigation on the Loan Guaranty Landing page. Clicking on the link will redirect the user to CSC website.

VA Loan G	uaranty					Welcome, <u>Lyndon</u> Help Sign Out
WebLGY SAR LSAM Train SAR TPSS Traini Credit Standard Course	ng	-	ď	Builder Repor Maximize for more se Name (optional) Name		C²
	Guaranty Perce Maximize the calculate State County County Loan Limit	ntage Calculator or for a full calculation State ¢ County \$ \$484,350.00				
Public Tools Guaranty Calculator Builder Search	Helpful Links Lenders Handbook CAIVRS VA Funding Fee Payment System	AccessVA AccessVA Home Register an Account AccessVA FAQ	Fre Qu Co	et Help equently Asked lestions intact us ivacy	Va (U.S. Department of Veterans Affairs
	Military Pay and Housing Allowance Charts Fee appraiser updates	Contact AccessVA		terans Crisis Line		