# **SB3-08A** SLICK Service Bulletin

#### UNISON PROPRIETARY INFORMATION

The information contained in this document is Unison proprietary information and is disclosed in confidence. It is the property of Unison and shall not be used, disclosed to others or reproduced without the express written consent of Unison. If consent is given for reproduction in whole or in part, this notice and the notice set forth on each page of this document shall appear in any such reproduction in whole or in part. The information contained in this document may also be controlled by U.S. export control laws. Unauthorized export or re-export is prohibited.

> TO: Aircraft manufacturers, distributors, dealers, engine overhaul facilities, owners and operators of Slick Aircraft Products aircraft magnetos.

SUBJECT: Mandatory inspections on all Slick 4200/6200/4300/6300 and LASAR™ 4700/6700 magnetos

### **MAGNETO MODELS**

- AFFECTED: Slick and LASAR™ magnetos with serial numbers beginning with 0409XXXX through 08080453.
  - · Magnetos which have had carbon brush or distributor block assembly replaced with components packaged between September 1, 2004 and August 14, 2008.

### **ENGINE MODELS**

AFFECTED: Engines utilizing Slick and LASAR™ magnetos.

#### AIRFRAME MODELS

AFFECTED: Aircraft utilizing Slick and LASAR™ magnetos.

# **BACKGROUND**

INFORMATION: Field reports indicate operators have experienced premature carbon brush wear. Premature brush wear can lead to failure of the magneto to provide consistent spark and possible loss of engine power. This bulletin describes an inspection schedule for specific serial number ranges and magneto and brush operating times due to observed variations in premature wear rates.

> Bulletin SB3-08A supersedes bulletin SB3-08. The bulletin has been updated to ease the inspection schedule for low operating time magnetos, to provide an ending serial number for the affected range of magnetos, and to announce the availability of new design magnetos and replacement parts.

> Inspections that were carried out per the schedule originally recommended in SB3-08 should be considered when determining the need for additional inspections per this revised bulletin.

> For magnetos that require continued special inspections per this bulletin, Unison recommends replacement of the carbon brush, or distributor assembly, or magneto with new design parts as described in the Detailed Instructions to prevent the need for additional special inspections.

_	_					
SUED		R	EVISE	D	Unison Industries	
1	YR	МО	DAY	YR	530 Blackhawk Park Avenue PAGE NO.	F
13 (	08	09	11	08	Rockford, Illinois, U.S.A. 61104	
	00	09	''	00	©2008 Unison Industries, LLC	

New Magnetos, manufactured after the ending serial number indicated, and new replacement Brush Kits, and Distributor Kits, manufactured after August 14, 2008, contain a new carbon brush material that is less susceptible to accelerated side-wear in the distributor gear shaft. The new material has successfully completed substantial bench and flight tests, accumulating extensive service time in both four and six cylinder engine applications. Design improvements have also been made to the distributor gear assembly. revising tolerances to reduce gear shaft end-play to help reduce brush side-wear, and to the distributor bearing support bar, adding ribs to effectively increase the distance across the insulating material surface.

- COMPLIANCE: For all magnetos with serial numbers 0409XXXX through 0611XXXX, and all magnetos that have had a carbon brush or distributor block replaced with components packaged between September 1, 2004 and November 30, 2006 perform Compliance Step 2 only. See Detailed Instructions for Service Bulletin ending compliance information.
  - For all magnetos with serial numbers between 0612XXXX and 08080453, and all magnetos that have had a carbon brush or distributor block replaced with components packaged between December 1, 2006 and August 14, 2008, perform Compliance Steps 1 or 2 as applicable based on magneto operating time. See Detailed Instructions for Service Bulletin ending compliance information.

### **COMPLIANCE STEPS**

- Total magneto operating time is defined as magneto engine operating time since new or since carbon brush replacement, whichever is less.
- 1. For magnetos with some operating time but less than 250 hours of engine operating time, if not previously inspected per SB3-08 initial issue, inspect within the next 25 hours of operation. Inspect again within the next 250 hours or at the 500 hour magneto service interval, whichever comes first. Subsequently follow the recommended inspection schedule in the applicable Unison or engine/airframe manufacturer's Maintenance and Overhaul publications.
- 2. For magnetos with greater than 250 hours of engine operating time that have not yet been inspected pursuant to this service bulletin, inspect the magneto within the next 50 hours or at next annual inspection, whichever occurs first. Subsequently, follow the recommended inspection schedule in the applicable Unison, or engine or airframe manufacturer's Maintenance and Overhaul publication(s). No further special inspections per this bulletin are required unless brush or distributor assembly is replaced.

NOTE: If the distributor block assembly or carbon brush are replaced with parts packaged between September 1, 2004 and August 14, 2008, perform Service Bulletin requirements as applicable.

**PROOF OF** 

COMPLIANCE: Appropriate logbook entries.

## UNISON PROPRIETARY INFORMATION - Subject to the restrictions on the cover or first page

SUEI		)	R	EVISE	D
DAY YI	ΥI	R	МО	DAY	YR
13		08	09	11	08

### **PARTS REQUIRED**

PER BULLETIN: As required by inspections described in this Service Bulletin, do one or more of the

following: replace magneto, or distributor block (4-cylinder distributor Kit P/N K3822 or 6-cylinder distributor Kit P/N K3823), or carbon brush (Kit P/N K3215), or coil (Kit P/N K3975 or K5275) specified in Maintenance and Overhaul Manuals L-1037, L-1363, or

L-1503 as applicable.

**TOOLS REQUIRED** 

PER BULLETIN: Slick T-100 Tool Kit, magneto timing light, T-300 SynchroLASAR™ and standard shop

tools as applicable.

WEIGHT CHANGE: None.

**REQUIRED SERVICE** 

LITERATURE: Refer to the following literature when performing the instructions listed below:

Slick 4200/6200 Magneto Maintenance and Overhaul Manual L-1037

Slick 4300/6300 Magneto Maintenance and Overhaul Manual L-1363

LASAR™ 4700/6700 Magneto Maintenance and Overhaul Manual L-1503

Slick Service Bulletin SB2-08 - Magneto Breaker Cam Inspection

WARRANTY

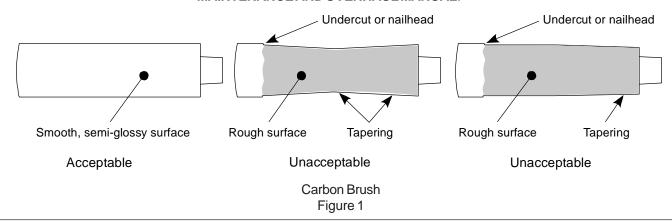
INFORMATION: If damage or premature wear listed in this Service Bulletin is discovered during inspection,

and the magneto is within Unison's 1-year warranty period, the magneto may be returned through your point of sale for warranty replacement. For magnetos outside the 1-year warranty period in which components listed in this bulletin have failed, those components

may be returned under warranty through your point of sale.

**DETAILED** 

INSTRUCTIONS: 1. Use lighted magnification (4X minimum) to inspect carbon brush for rough surface and possible tapering. REPLACE CARBON BRUSH THAT SHOWS ANY OF THE **UNACCEPTABLE CONDITIONS SHOWN IN FIGURE 1 PER THE APPLICABLE** MAINTENANCE AND OVERHAUL MANUAL.



## UNISON PROPRIETARY INFORMATION - Subject to the restrictions on the cover or first page

Unison Industries			RI	. L	)
530 Blackhawk Park Avenue		YR	DAY YR	MO DAY YR	YR MO DAY YR
ockford, Illinois, U.S.A. 61104 22008 Unison Industries, LLC	Ro	08 Ro	11 08 Ro	09 11 08 Ro	08   09   11   08   Ro

2. Inspect coil tab for carbon residue coating left by carbon brush. See Figure 2. REPLACE CARBON BRUSH PER THE APPLICABLE MAINTENANCE AND OVERHAUL MANUAL IF SUBSTANTIAL RESIDUE IS FOUND ON COIL TAB. Use a cotton swab and alcohol to remove residue from coil tab, or replace coil if tab cannot be cleaned. Also inspect high tension coil tab for wear caused by carbon brush. Wear is indicated by a visible depression in the tab. If tab is worn, replace coil.






Acceptable

Unacceptable

Evidence of Improper Wear of Carbon Brush Figure 2

3. Inspect bearing bar for evidence of brush residue contamination, burning, or arcing. See Figure 3. REPLACE DISTRIBUTOR BLOCK ASSEMBLY PER THE APPLICABLE MAINTENANCE AND OVERHAUL MANUAL IF THERE IS ANY EVIDENCE OF ELECTRICAL ARCING OR BURNING. The new bearing bar can be identified by either the manufacturer-dated packaging, or visually by noting the dams.



Unacceptable (Developing bearing bar failure)

Bearing Bar Figure 3

# UNISON PROPRIETARY INFORMATION – Subject to the restrictions on the cover or first page

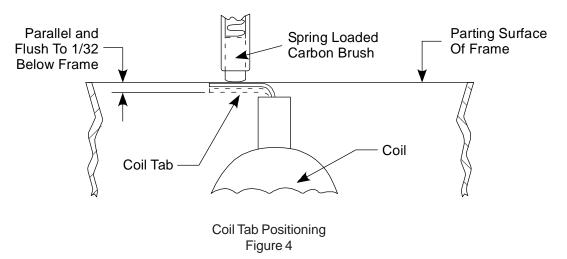
SSL	JEI	D	R	EVISE	D
I	DAY	YR	МО	DAY	YR
	13	08	09	11	08

4. If bearing bar does not show evidence of burning or arcing, clean and remove any normal residue per the applicable Maintenance and Overhaul Manual and reassemble into the magneto.

**CAUTION:** 

IF THE COIL TAB PROTRUDES ABOVE THE MAGNETO FRAME, IT CAN MAKE DIRECT CONTACT WITH THE DISTRIBUTOR GEAR AXLE AND CAUSE THE MAGNETO TO MALFUNCTION.

5. Prior to installing distributor block, make sure coil tab is parallel to and flush with frame mating surface to within 1/32 inch. See Figure 4.



6. Service Bulletin ending compliance can be documented if existing magneto is replaced by new magneto with serial number 08080454 or later, or if the carbon brush and/or distributor block has been replaced by one manufactured after August 14, 2008, or if the magneto has accumulated 500 hours of engine operating time and has passed the Service Bulletin inspection requirements. Make an appropriate logbook entry.

NOTE: Special provisions have been made with Unison Distributors for replacement kits. Visit www.unisonindustries.com/ourproducts/distributors.html for a list of Unison's authorized distributors.

Unison Piston Products Technical Support Hotline: 904-739-4081

Unison Technical Publications Web-site: www.unisonpubs.com

### UNISON PROPRIETARY INFORMATION - Subject to the restrictions on the cover or first page

REVISED	Unison Industries		
MO DAY YR		PAGE NO.	
09 11 08	Rockford Illinois II S A 61104	5 of 5	